

Comprehensive End-Stage Renal Disease (ESRD) Care (CEC) Model

Evaluation Years 1 through 4 (through December 31, 2019)

MODEL OVERVIEW

The Comprehensive End-Stage Renal Disease (ESRD) Care (CEC) Model tests whether the creation of ESRD Seamless Care Organizations (ESCOs) can reduce Medicare expenditures while maintaining or improving quality of care. Each ESCO, which is made up of dialysis facilities, nephrologists, and other providers, is a specialty-oriented accountable care organization (ACO) that assumes responsibility for the quality of care and Medicare Part A and Part B spending of their aligned beneficiaries.

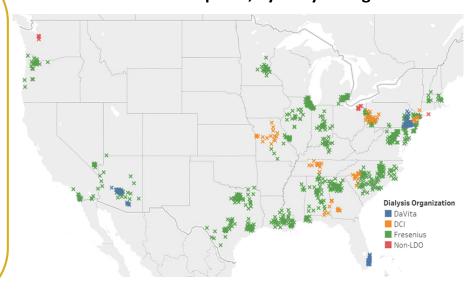
These ESCOs represent a variety of geographic regions, ownership structures, and sizes.

PARTICIPANTS

The CEC Model began October 1, 2015 with 13 ESCOs (Wave 1). At the start of the second performance year (PY2) on January 1, 2017, 24 new ESCOs (Wave 2) joined the model. Four ESCOs left the model in PY4. A total of 37 ESCOs participated in PY1-PY4.

Seven dialysis organizations participated in the model in PY4. These included three large dialysis organizations (LDOs), Fresenius, DaVita, and Dialysis Clinic, Inc. (DCI), and four small dialysis organizations (or non-LDOs), Rogosin, Atlantic, Centers for Dialysis Care (CDC), and Northwest Kidney Care (NKC).

Location of CEC Participants, by Dialysis Organization





CEC Model, by the numbers

7	Total dialysis organizations participated in CEC during PY4
1,172	Dialysis facilities participated in the model in PY4
16%	of all dialysis facilities in the United States (US) were in the model in PY4
33	Average number of dialysis facilities included in each ESCO
63,640	Approximate number of Medicare beneficiaries with ESRD who participated in PY4 of the CEC Model
14%	of Medicare beneficiaries with ESRD were in the model in PY4

This document summarizes the evaluation report prepared by an independent contractor. For more information about the CEC Model and to download the evaluation report, visit https://innovation.cms.gov/initiatives/Comprehensive-ESRD-care/



Comprehensive End-Stage Renal Disease (ESRD) Care (CEC) Model

Evaluation Years 1 through 4 (through December 31, 2019)

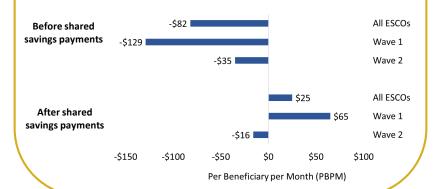
FINDINGS



PAYMENTS

The CEC Model reduced Medicare spending by \$151 million from PY1-PY4, or 1.3% relative to the pre-CEC period. These results were primarily driven by Wave 1 ESCOs. However, Medicare experienced aggregate net losses of \$46 million after taking into account shared savings payments made to ESCOs.

Estimated Change in Medicare Spending for All ESCOs and by Wave

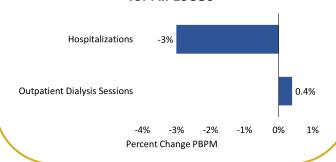




UTILIZATION

There was a 3% decrease in the number of hospitalizations and a 0.4% increase in the number of outpatient dialysis sessions for CEC beneficiaries relative to non-CEC beneficiaries. These results may be due to ESCOs targeting patients at a high risk of hospitalization, increasing access to urgent dialysis care at facilities, and coordinating care to reduce avoidable hospital admissions.

Impact Estimate on Select Utilization Outcomes for All ESCOs



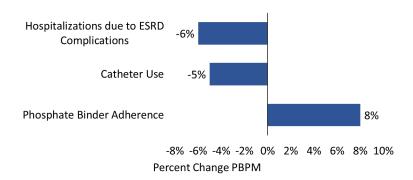


QUALITY

The CEC Model improved key quality outcomes. CEC beneficiaries experienced **6% fewer** hospitalizations from ESRD complications and were **5% less likely to use a catheter** compared to non-CEC beneficiaries. The CEC Model improved phosphate binder adherence by **8%**.

In addition, there was no evidence that the relative reductions in cost and utilization compromised quality in other areas.

Impact Estimate on Select Quality Measures for All ESCOs



KEY TAKEAWAYS

The CEC Model is the first Medicare ACO model that targets a particular clinical population. Results from the first four performance years of the CEC Model show specialty-oriented ACOs for beneficiaries with ESRD can reduce spending while improving key quality outcomes.