DEPARTMENT OF HEALTH & HUMAN SERVICES Centers for Medicare & Medicaid Services Center for Consumer Information and Insurance Oversight 200 Independence Avenue SW Washington, DC 20201



# Summary Report of 2022 Benefit Year Risk Adjustment Data Validation (HHS-RADV) Adjustments to Risk Adjustment State Transfers

Released: May 29, 2024

### **Table of Contents**

I.	Background3
II.	HHS-RADV Summary Data
	Figure 1: Total Absolute HHS-RADV Adjustments as a Percent of Total Premiums Among State Market Risk Pools with HHS-RADV Adjustments4
]	Table 1: Number of States with Adjusted Risk Adjustment Transfers Due to HHS-RADV
	Figure 2: Likelihood of 2022 Benefit Year State Market Risk Pools having HHS-RADV Adjustments, by Adjustment Status in Previous Benefit Years6
]	Figure 3: Percent and Counts of Issuers with HHS-RADV Adjustment Payments and Charges 7
III. No	. Issuer-Specific 2022 HHS-RADV Adjustments to 2022 Risk Adjustment State Transfers for on-Merged Market States
	Table 2: Issuer-Specific 2022 HHS-RADV Adjustments to 2022 Risk Adjustment State Transfers         for Non-Merged Market States (Appendix A)
IV. Me	. Issuer-Specific 2022 HHS-RADV Adjustments to 2022 Risk Adjustment State Transfers for erged Market States
	Table 3: Issuer-Specific 2022 HHS-RADV Adjustments to 2022 Risk Adjustment State Transfers         for Merged Market States (Appendix B)
v.	Default Data Validation Charge23
VI.	. HHS-Operated Risk Adjustment Program State-Specific Data (Appendix C) 24

#### I. Background

The Patient Protection and Affordable Care Act (ACA) established a permanent risk adjustment program<sup>1</sup> to provide payments to health insurance issuers that attract higher-risk enrollees, such as those with chronic conditions, to reduce the incentives for issuers to avoid those enrollees, and to lessen the potential influence of risk selection on the premiums that issuers charge. The risk adjustment program is designed to support issuers offering a wide range of benefit designs that are available to consumers at an affordable premium. Consistent with section 1321(c)(1) of the ACA, the Department of Health and Human Services (HHS) is responsible for operating the program on behalf of any state that does not elect to do so. HHS operated risk adjustment in all 50 states and the District of Columbia in the 2022 benefit year.

To ensure the integrity of the HHS-operated risk adjustment program and to validate the accuracy of data submitted by issuers for use in transfer calculations under the state payment transfer formula, the Centers for Medicare & Medicaid Services (CMS) performs risk adjustment data validation in states where the HHS-operated risk adjustment program applies. HHS risk adjustment data validation (HHS-RADV) also ensures that issuers' actuarial risk is reflected in transfers and that the HHS-operated risk adjustment program assesses charges to issuers with plans with lower-than-average actuarial risk while making payments to issuers with plans with higher-than-average actuarial risk.

CMS is publishing the annual report on issuers' HHS-RADV adjustments to risk adjustment state transfer results. This report sets forth by HIOS ID and state market risk pool the applicable adjustments to 2022 benefit year risk adjustment state transfers based on the 2022 benefit year HHS-RADV results. The adjustments to 2022 benefit year risk adjustment state transfers are calculated by taking the difference between the 2022 benefit year risk adjustment state transfer amounts that were provided in the Summary Report on Permanent Risk Adjustment Transfers for the 2022 Benefit Year<sup>2,3</sup> and the adjusted transfer amounts due to the application of HHS-RADV error rates.<sup>4</sup> These HHS-RADV adjustment amounts will be collected (if an HHS-RADV charge amount is owed) in the fall of 2024 and subsequently paid (if an HHS-RADV payment amount is due), pending collections.

<sup>&</sup>lt;sup>1</sup> See section 1343 of the ACA.

<sup>&</sup>lt;sup>2</sup> The Summary Report on Permanent Risk Adjustment Transfers for the 2022 Benefit Year (released June 30, 2023) can be found at: <u>https://www.cms.gov/files/document/summary-report-permanent-risk-adjustment-transfers-2022-benefit-year.pdf</u>.

<sup>&</sup>lt;sup>3</sup> If applicable for the benefit year, some issuers received information on updated state transfer amounts that differ from the amounts in the Summary Report on Permanent Risk Adjustment Transfers. *See supra* note 2. These updates reflect adjustments due to material late-filed actionable discrepancies.

<sup>&</sup>lt;sup>4</sup> On May 14, 2024, HHS released the 2022 benefit year HHS-RADV results. This included the publication of the 2022 Benefit Year HHS-RADV Results Memo, as well as the release of Issuer-Specific Metrics Reports and Enrollee-Level Metrics Reports to issuers through the HHS-RADV Audit Tool. The 2022 Benefit Year HHS-RADV Results Memo included an overview of the 2022 benefit year HHS-RADV results, including national program benchmarks, state market risk pool weighted average error rates, and HHS-RADV failure rate group definitions. *See* the 2022 Benefit Year HHS-RADV Results Memo at <a href="https://www.cms.gov/files/document/by22-hhs-radv-results-memo-appendix-pdf.pdf">https://www.cms.gov/files/document/by22-hhs-radv-results-RADV</a> and RADV coordinators) at: <a href="https://ccrms-rari.force.com/HHSRADVAuditTool/">https://ccrms-rari.force.com/HHSRADVAuditTool/</a>.

Issuers will also receive new issuer-specific transfer reports for the 2022 benefit year, which include the 2022 benefit year HHS-RADV adjustment amounts, the risk adjustment state transfer amounts that were provided in the Summary Report on Permanent Risk Adjustment Transfers for the 2022 Benefit Year<sup>5</sup> (unless impacted by a material late-filed actionable discrepancy or a successful appeal), and the adjusted state transfer amounts due to the application of HHS-RADV error rates. The data included in these reports reflect amounts calculated based on the applicable methodology established through notice with comment rulemaking,<sup>6</sup> prior to the resolution of HHS-RADV discrepancies and appeals and are provided for informational purposes. These amounts do not constitute specific obligations of Federal funds to any particular issuer or plan.

### II. HHS-RADV Summary Data

The 2022 benefit year HHS-RADV results impacted 85 out of 145 state market risk pools due to the identification of outlier issuers.<sup>7</sup> In comparison, in the 2021 benefit year 86 out of 144 state market risk pools had 2021 benefit year risk scores and state transfers adjusted due to outlier issuers.<sup>8</sup> For more information on the 2022 benefit year HHS-RADV results, please refer to the 2022 Benefit Year HHS-RADV Results Memo.<sup>9</sup>

We set forth the summary data reflecting the application of the 2022 benefit year HHS-RADV results on risk adjustment state transfers below. The figures and table below also provide a comparison of this data to summary information on 2021 benefit year HHS-RADV results applied to 2021 benefit year state transfers.<sup>10</sup>

## Figure 1: Total Absolute HHS-RADV Adjustments as a Percent of Total Premiums Among State Market Risk Pools with HHS-RADV Adjustments<sup>11</sup>

<sup>8</sup> The increase in state small group market risk pools is due to Vermont un-merging its individual non-catastrophic and small group market risk pools starting with the 2022 benefit year. *See* 

https://regtap.cms.gov/uploads/library/RA\_MergedMarketsFAQ\_021522\_5CR\_021522.pdf <sup>9</sup> See supra note 4.

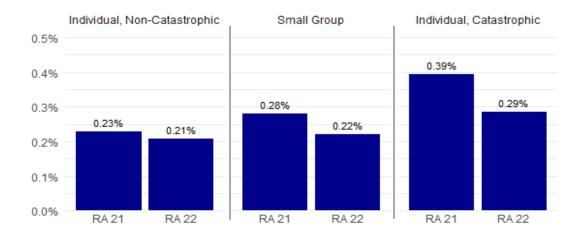
<sup>&</sup>lt;sup>5</sup> See supra note 2.

<sup>&</sup>lt;sup>6</sup> See, e.g., the HHS Notice of Benefit and Payment Parameters for 2019, 83 FR at 16961 – 16965 (April 17, 2018) (2019 Payment Notice), the Amendments to the HHS-Operated Risk Adjustment Data Validation (HHS-RADV) Under the Patient Protection and Affordable Care Act's HHS-Operated Risk Adjustment Program; 85 FR 76979 (December 1, 2020) (2020 HHS-RADV Amendments Rule), the HHS Notice of Benefit and Payment Parameters for 2023; 87 FR 27208 (May 6, 2022) (2023 Payment Notice), and the HHS Notice of Benefit and Payment Parameters for 2024; 88 FR 25740 (April 27, 2023) (2024 Payment Notice).

<sup>&</sup>lt;sup>7</sup> If an issuer operates in both a single issuer market risk pool and another market risk pool with multiple issuers within the same state and does not meet any other exemption requirements, then this issuer may be selected to participate in HHS-RADV and could be identified as an outlier and receive a positive or negative error rate. In the single issuer market risk pool, however, the risk adjustment state transfer amount remains zero after applying the error rate. As such, a single issuer state market risk pool with an outlier issuer is not impacted by HHS-RADV.

<sup>&</sup>lt;sup>10</sup> See the Summary Report of 2021 Benefit Year Risk Adjustment Data Validation Adjustments to Risk Adjustment State Transfers (released July 18, 2023) at: <u>https://www.cms.gov/files/document/hhs-radv-adjustments-by21-ra-transfers-report.pdf</u>

<sup>&</sup>lt;sup>11</sup> Merged market non-catastrophic risk pools are reported under the individual non-catastrophic market risk pool.



For the 2022 benefit year, in state market risk pools with HHS-RADV adjustments, absolute HHS-RADV adjustments as a percent of premiums decreased when compared to the 2021 benefit year HHS-RADV adjustments (Figure 1). The decrease in 2022 benefit year HHS-RADV adjustments as a percent of premium reflects a continuing trend towards lower HHS-RADV adjustments on average to risk adjustment state transfers year-over-year across most state market risk pools for the fifth year in a row.

	Individual, Non-Catastrophic <sup>12</sup>		Small Group		Individual, Catastrophic	
	2021 RA	2022 RA	2021 RA	2022 RA	2021 RA	2022 RA
	with 2021 RADV	with 2022 RADV	with 2021 RADV	with 2022 RADV	with 2021 RADV	with 2022 RADV
Number of States with Risk Adjustment Covered Plans <sup>13</sup>	51	51	49	50	44	44
Number of States with Adjusted Risk Adjustment Transfers Due to HHS- RADV <sup>14</sup>	32	33	35	35	19	17

#### Table 1: Number of States with Adjusted Risk Adjustment Transfers Due to HHS-RADV

The number of states with HHS-RADV adjustments to risk adjustment state transfers increased by one in the small group market risk pool and remained constant in the individual non-catastrophic and individual catastrophic market risk pools from 2021 to 2022.<sup>15</sup>

<sup>&</sup>lt;sup>12</sup> Ibid.

<sup>&</sup>lt;sup>13</sup> See 45 CFR 153.20 for a definition of "Risk Adjustment Covered Plan".

<sup>&</sup>lt;sup>14</sup> These numbers exclude single issuer market risk pools in which the single issuer had a non-zero error rate.

<sup>&</sup>lt;sup>15</sup> See supra note 8.

### Figure 2: Likelihood of 2022 Benefit Year State Market Risk Pools having HHS-RADV Adjustments, by Adjustment Status in Previous Benefit Years<sup>16,17</sup>

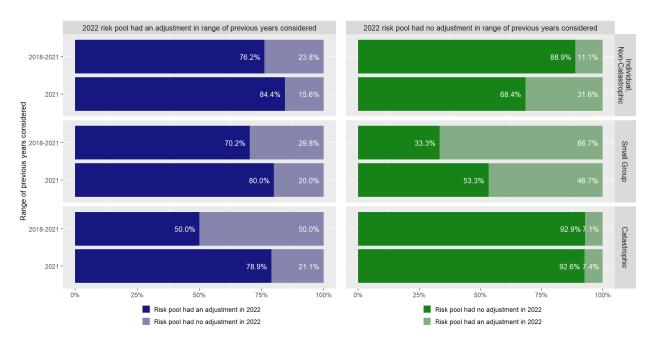


Figure 2 shows the likelihood of whether a state market risk pool has HHS-RADV adjustments in the 2022 benefit year based on whether the state market risk pool had an HHS-RADV adjustment in a previous benefit year of HHS-RADV. The left bar chart shows that in the individual non-catastrophic market risk pool, if there were HHS-RADV adjustments to state transfers for the state market risk pool in 2021, then there is an approximately 84 percent chance that the same state market risk pool will have HHS-RADV adjustments in the 2022 benefit year. When considering the presence of adjustments in the state market risk pool over multiple prior years of HHS-RADV, the relationship between the presence of prior adjustments and adjustments in the 2022 benefit year remains strong but is slightly weaker than the relationship between the presence of a 2021 benefit year HHS-RADV adjustment and HHS-RADV adjustments in the 2022 benefit year. Specifically, if the state market risk pool had HHS-RADV adjustments in at least one year between 2018 and 2021, the chance that it will have HHS-RADV adjustments in the 2022 benefit year is approximately 76 percent. This pattern remains consistent across state market risk pools, indicating that having a recent HHS-RADV adjustment in a state market risk pool is likely a fair predictor of having HHS-RADV adjustments for future benefit years in that state market risk pool.

In the right bar chart, which demonstrates the predictability that a state market risk pool without recent HHS-RADV adjustments will continue to not have HHS-RADV adjustments, the trend across state market risk pools is less consistent. In the individual non-catastrophic and

<sup>&</sup>lt;sup>16</sup> See supra note 11.

<sup>&</sup>lt;sup>17</sup> Figure 2 includes single issuer state market risk pools, which will not have HHS-RADV adjustments even if the single issuer is identified as an outlier in HHS-RADV.

catastrophic market risk pools, the lack of an HHS-RADV adjustment in the prior benefit years seems to predict a lack-of-adjustment in the 2022 benefit year of HHS-RADV. For instance, in the individual non-catastrophic market risk pool, if there were no HHS-RADV adjustments in a state market risk pool in the 2021 benefit year, then there is an approximately 68 percent chance that the state market risk pool will not have HHS-RADV adjustments in the 2022 benefit year. This number increases to approximately 89 percent if there were no HHS-RADV adjustments in a state market risk pool in at least one year between 2018 and 2021. The relationship is even stronger for the non-catastrophic individual market risk pools when considering adjustment status over multiple prior years of HHS-RADV. In contrast, in the small group market risk pool, if there were no HHS-RADV adjustments in the 2021 benefit year in a state market risk pool, then there is an approximately 53 percent chance that the state market risk pool will not have HHS-RADV adjustments in the 2022 benefit year, compared to an approximately 33 percent chance if it had no HHS-RADV adjustments between 2018 and 2021. However, this inconsistency with the individual non-catastrophic and catastrophic market risk pools could be attributed to only three states in the 2022 small group market risk pool having no HHS-RADV adjustments between the 2018 and 2021 benefit years.

## Figure 3: Percent and Counts of Issuers by Market Risk Pool with HHS-RADV Adjustment Payments and Charges<sup>18</sup>

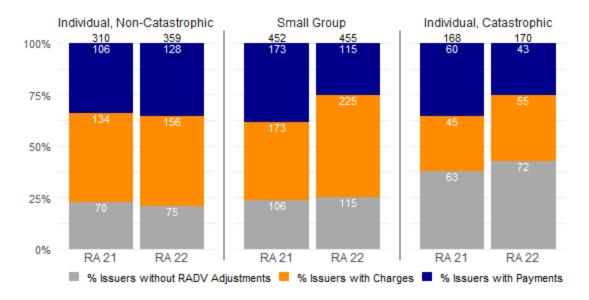


Figure 3 shows that the percentage of issuers receiving an HHS-RADV payment remained relatively stable in the individual non-catastrophic market risk pool and decreased in the small group and individual catastrophic market risk pools across the 2021 and 2022 benefit years' HHS-RADV adjustments. Across the 2022 and 2021 benefit years' HHS-RADV adjustments, the percentage of issuers receiving an HHS-RADV adjustment charge remained relatively stable in the individual non-catastrophic market risk pool. However, in the small group market and

<sup>&</sup>lt;sup>18</sup> See supra note 11.

individual catastrophic market risk pools, the percentages of issuers receiving an HHS-RADV charge increased in the 2022 benefit year.

### III. Issuer-Specific 2022 HHS-RADV Adjustments to 2022 Risk Adjustment State Transfers for Non-Merged Market States

Below we set forth by issuer and by state market risk pool the adjustments to 2022 benefit year risk adjustment state transfers based on the 2022 benefit year HHS-RADV results.<sup>19</sup>

The issuer "RADV Adjustment Amount" represents the difference between issuers' 2022 benefit year risk adjustment state transfer amount and the adjusted state transfer amount due to the application of 2022 benefit year HHS-RADV error rates. The RADV Adjustment Amount is the amount that will be collected in the fall of 2024, and subsequently paid, pending collections. As noted above, the RADV Adjustment Amounts are subject to change due to HHS-RADV actionable discrepancies or successful appeals.

To calculate the issuer RADV Adjustment Amount, CMS first applies HHS-RADV error rates to outlier issuers' plan liability risk scores (*PLRS<sub>i</sub>*) using the following formula:

$$AdjPLRS_i = (1 - TotalER_i) * PLRS_i$$

Where:

- $AdjPLRS_i$  = The plan liability risk score for issuer i after application of the error rate;
- $TotalER_i$  = The total error rate for issuer i;<sup>20</sup> and
- $PLRS_i$  = The plan liability risk score recorded on EDGE for issuer i.

Once CMS calculates outlier issuers' adjusted plan liability risk scores (*AdjPLRSi*), CMS recalculates transfer amounts under the state payment transfer formula and then aggregates the adjusted transfer amounts at the issuer level. The RADV Adjustment Amount is calculated by taking the difference between each issuer's benefit year HHS-RADV adjusted transfer amount and the benefit year risk adjustment state transfer amount provided in the Summary Report on Permanent Risk Adjustment Transfers for the Benefit Year.<sup>21</sup>

*RADV Adjustment Amount*<sub>i</sub> =  $AdjT_i - T_i$ 

Where:

•  $AdjT_i$  = The transfer amount calculated using the state payment transfer formula with application of the HHS-RADV error rate to adjust issuer PLRS (AdjPLRS<sub>i</sub>); and

<sup>&</sup>lt;sup>19</sup> See supra note 2. Risk adjustment transfer amounts announced in the applicable benefit year's summary report are subject to change based on material late-filed actionable discrepancies, as well as successful appeals.

<sup>&</sup>lt;sup>20</sup> An explanation of how *TotalER<sub>i</sub>* is calculated for each issuer is described in the 2022 Benefit Year HHS-RADV Protocols, available at: <u>https://regtap.cms.gov/reg\_librarye.php?i=4469</u>.

<sup>&</sup>lt;sup>21</sup> See supra notes 2 and 3. If applicable, issuers with material late-filed actionable discrepancies or successful appeals in their state market risk pools will have an additional adjustment amount that will be incorporated into this calculation.

•  $T_i$  = The transfer amount calculated using the state payment transfer formula with issuer PLRS (PLRS<sub>i</sub>) (generally the amount set forth in the applicable benefit year's Summary Report on Permanent Risk Adjustment Transfers)

The application of HHS-RADV error rates to outlier issuers' risk scores affects the state average risk score for a state market risk pool, which is used in the recalculation of state transfers to determine HHS-RADV adjustment payments or charges. Therefore, the effect of one or more issuers' error rate(s) on risk scores affects other issuers' risk adjustment state transfer calculations in that state market risk pool. Issuers without HHS-RADV error rates will not receive an adjustment to their EDGE *PLRSi*, but those issuers' risk adjustment state transfers could be subject to HHS-RADV adjustments if there are other issuers that are identified as outliers (i.e., have non-zero error rates) in their state market risk pools.

If an issuer does not have enrollment in a state market risk pool and thus does not have a risk adjustment state transfer in that market risk pool, the issuer is not included in the applicable state market risk pool table(s) below. We signify "-" in a state market risk pool for which an issuer does not have enrollment, and thus, does not have a risk adjustment state transfer. We signify "\$0.00" for issuers where there is no adjustment being made because there are no outlier issuers in the state market risk pool.<sup>22</sup>

HIOS ID	HIOS INSURANCE COMPANY NAME	STATE	INDIVIDUAL, NON- CATASTROPHIC RADV ADJUSTMENT AMOUNT	INDIVIDUAL, CATASTROPHIC RADV ADJUSTMENT AMOUNT	SMALL GROUP RADV ADJUSTMENT AMOUNT
11082	Aetna Life Insurance Company	AK	-	-	\$8,667.89
38344	Premera Blue Cross Blue Shield of Alaska	AK	(\$200,027.43)	-	(\$158,358.27)
73836	Moda Health Plan, Inc	AK	-	-	\$125,412.26
77963	Moda Assurance Company	AK	\$200,027.39	-	-
80049	United Healthcare Insurance Company	AK	-	-	\$24,278.12
46944	Blue Cross and Blue Shield of Alabama	AL	(\$2,778,408.27)	(\$1,225.42)	(\$438,254.01)
68259	UnitedHealthcare of Alabama, Inc.	AL	-	-	\$90,239.74
69461	UnitedHealthcare Insurance Company	AL	\$1,283,471.88	-	\$189,379.59
73301	Bright Health Insurance Company	AL	\$1,494,936.37	\$1,225.40	-
93018	VIVA Health, Inc.	AL	-	-	\$158,634.66
13262	HMO Partners, Inc. d/b/a Health Advantage	AR	\$1,571.31	-	\$0.00
15724	Oscar Insurance Company	AR	(\$23,735.25)	\$0.00	-
22732	UnitedHealthcare Insurance Company of the River Valley	AR	-	-	\$0.00
37903	QualChoice Life and Health Insurance Company, Inc.	AR	\$2,522.27	-	\$0.00
62141	Celtic Insurance Company	AR	\$6,291.13	-	-
65817	UnitedHealthcare of Arkansas, Inc.	AR	-	-	\$0.00

### Table 2: Issuer-Specific 2022 HHS-RADV Adjustments to 2022 Risk Adjustment State Transfers for Non-Merged Market States (Appendix A)

<sup>&</sup>lt;sup>22</sup> Single issuer state market risk pools with an HHS-RADV outlier issuer are not impacted by HHS-RADV and issuers in these state market risk pools will also have a "\$0.00" transfer amount. *See supra* note 7.

HIOS ID	HIOS INSURANCE COMPANY NAME	STATE	INDIVIDUAL, NON- CATASTROPHIC RADV ADJUSTMENT AMOUNT	INDIVIDUAL, CATASTROPHIC RADV ADJUSTMENT AMOUNT	SMALL GROUP RADV ADJUSTMENT AMOUNT
70525	QCA Health Plan, Inc.	AR	\$2,482.70	-	\$0.00
75293	USAble Mutual Insurance Company	AR	\$10,867.94	-	\$0.00
81392	UnitedHealthcare Insurance Company	AR	-	-	\$0.00
13877	Oscar Health Plan, Inc.	AZ	(\$6,533.09)	\$0.00	-
23307	Humana Health Plan, Inc.	AZ	-	-	(\$15,288.38)
23435	Banner Health and Aetna Health Plan Inc.	AZ	(\$2,080.86)	-	(\$63.16)
32311	Medica Community Health Plan	AZ	(\$478.22)	-	-
40702	United Healthcare of Arizona, Inc.	AZ	(\$15,425.11)	-	(\$15,050.91)
53901	Blue Cross Blue Shield of Arizona, Inc.	AZ	(\$34,261.62)	-	(\$197,507.13)
66105	Humana Insurance Company	AZ	-	-	(\$2,008.40)
77349	Banner Health and Aetna Health Insurance Company	AZ	-	-	(\$55,733.07)
78611	Aetna Health Inc. (a PA corp.)	AZ	-	-	(\$113.92)
82011	UnitedHealthcare Insurance Company	AZ	-	-	(\$211,109.65)
84251	Aetna Life Insurance Company	AZ	-	-	(\$1,606.83)
86830	Cigna Health and Life Insurance Company	AZ	-	-	\$498,481.40
87247	Bright Health Company of Arizona	AZ	(\$9,911.85)	\$0.00	-
91450	Arizona Complete Health	AZ	(\$40,295.32)	-	-
97667	Cigna HealthCare of Arizona, Inc.	AZ	\$108,986.26	-	-
10544	Oscar Health Plan of California	CA	(\$4,407,109.41)	(\$59,800.07)	(\$100,174.69)
18126	Molina Healthcare of California, Inc.	CA	\$31,947.89	\$33.55	-
20523	Aetna Health of California, Inc.	CA	-	-	(\$19,136.41)
27330	Kaiser Permanente Insurance Company	CA	-	-	(\$763.34)
27603	Anthem Blue Cross (licensed by DMHC)	CA	\$89,361.00	\$9,420.69	(\$541,882.44)
37873	UHCBPCA	CA	-	-	(\$124,484.64)
40025	Cigna Life and Health Insurance Company	CA	-	-	(\$5,342.18)
40513	Kaiser Foundation Health Plan, Inc.	CA	\$3,291,230.22	\$38,401.21	\$1,678,316.81
40733	Aetna Life Insurance Company	CA	-	- #1.25	(\$29,075.04)
47579	Chinese Community Health Plan	CA	\$2,626.91	\$1.35	(\$775.37)
49116	UHC of California County of Ventura, dba Ventura County	CA	-	-	(\$44,540.68)
56887 64210	Health Care Plan Sutter Health Plus	CA	- \$2 (25 01	-	(\$37.83)
67138	Health Net of California	CA CA	\$2,625.91 \$69,536.27	\$517.83	(\$33,099.52)
70285	California Physicians' Service dba Blue Shield of California	CA	\$606,127.08	\$6,286.72	(\$70,884.87) (\$626,937.40)
84014	County of Santa Clara dba Valley Health Plan	СА	\$198,130.58	\$968.76	-
89506	Community Care Health Plan	CA	-	-	(\$167.17)
92499	Sharp Health Plan	CA	\$25,359.97	\$1,350.18	(\$23,357.56)
92815	Local Initiative Health Authority for Los Angeles County, dba L.A. Care Health Plan	CA	\$49,197.67	\$64.63	-
93689	Western Health Advantage	CA	\$8,049.31	\$136.66	(\$28,946.64)
95677	UHIC	CA	-	-	(\$136.15)
99110	Health Net Life Insurance Company	CA	\$32,916.41	\$2,618.53	(\$28,574.90)
21032	Kaiser Foundation Health Plan of Colorado	CO	\$9,462,449.25	\$50,590.09	\$11,279,108.13
31070	Bright Health Insurance Company	CO	(\$1,618,916.87)	(\$10,837.25)	-
35944	Kaiser Permanente Insurance Company	CO	-	-	(\$7,662.50)
39041	Aetna Life Insurance Company	CO	-	-	(\$622.93)
44559	Oscar Insurance Company	CO	(\$159,081.01)	(\$457.97)	-
49375	Cigna Health and Life Insurance Company	CO	(\$884,702.82)	-	-
59036	UnitedHealthcare of Colorado	CO	-	-	(\$1,157,032.75)
63312	Friday Health Plans	CO	(\$780,903.38)	(\$8,181.31)	(\$174,689.55)
66699	Denver Health Medical Plan, Inc.	CO	(\$356,387.55)	-	-
67879	UHIC of CO	CO	-	-	(\$5,478,994.35)

HIOS ID	HIOS INSURANCE COMPANY NAME	STATE	INDIVIDUAL, NON- CATASTROPHIC RADV ADJUSTMENT AMOUNT	INDIVIDUAL, CATASTROPHIC RADV ADJUSTMENT AMOUNT	SMALL GROUP RADV ADJUSTMENT AMOUNT
74320	Humana Health Plan	CO	-	-	(\$237,352.85)
76680	HMO Colorado, Inc.	CO	(\$3,803,218.05)	(\$27,998.81)	(\$122,414.09)
79509	Humana Insurance Company	CO	-	-	(\$23,318.22)
87269	Rocky Mountain Hospital And Medical Service, Inc., D.B.A. Anthem Blue Cross And Blue Shield	СО	-	(\$3,114.70)	(\$4,077,020.88)
97879	Rocky Mountain HMO, Inc.	СО	(\$1,859,239.54)	-	-
29462	Oxford Health Insurance, Inc.	CT	-	-	(\$830,629.54)
37800	Harvard Pilgrim Health Care, Inc.	CT	-	-	(\$55,846.35)
39159	Aetna Life Insurance Company	CT	-	-	(\$8,353.62)
49650	UnitedHealthcare Insurance Company	CT	-	-	(\$43,579.28)
71179	Oxford Health Plans (CT), Inc.	CT	_	-	(\$44,727.86)
75091	ConnectiCare Inc.	CT	\$0.00	-	(\$4,377.14)
76962	ConnectiCare Benefits Inc.	CT	\$0.00	\$0.00	(\$69,642.48)
86545	Anthem Health Plans, Inc.	CT	\$0.00	\$0.00	(\$894,878.04)
87354	Cigna Health and Life Insurance Company	CT	-	φ0.00 -	\$2,457,709.24
89130	HPHC Insurance Company, Inc.	CT	-	-	(\$71,942.12)
94815	ConnectiCare Insurance Company Inc.	CT	\$0.00	-	(\$433,732.76)
21066	UnitedHealthcare of the Mid-Atlantic, Inc.	DC	\$0.00	-	(\$572.20)
41842	UnitedHealthcare Insurance Company	DC	-	-	(\$18,650.66)
73987	Aetna Health Inc. (a PA corp.)	DC		-	(\$42.36)
75753	Optimum Choice, Inc.	DC		-	(\$547.58)
77422	Aetna Life Insurance Company	DC		-	(\$386.69)
78079	GHMSI, Inc.	DC	(\$49,806.90)	-	(\$42,578.41)
86052	CareFirst BlueChoice, Inc.	DC	(\$10,654.80)	(\$248.66)	(\$67,609.94)
94506	Kaiser Foundation Health Plan of the Mid- Atlantic States, Inc.	DC	\$60,461.71	\$248.66	\$130,387.89
29497	Aetna Life Insurance Company	DE	-	-	(\$11.97)
61021	UnitedHealthcare Insurance Company	DE	-	-	(\$140.60)
67190	Aetna Health Inc. (a PA corp.)	DE	-	-	(\$7.19)
76168	Highmark BCBSD Inc.	DE	\$0.00	\$0.00	\$175.49
97569	Optimum Choice, Inc.	DE	-	-	(\$15.70)
12379	Bright Health Insurance Company of Florida	FL	(\$185,431.98)	(\$565.05)	-
16842	Blue Cross Blue Shield of Florida	FL	(\$790,613.51)	-	(\$48,214.69)
18628	Aetna Health Inc.	FL	-	-	(\$850.64)
19898	AvMed, Inc.	FL	\$1,206,034.07	\$1,466.11	\$152,962.68
21663	Celtic Insurance Company	FL	(\$312,465.27)	-	-
23841	Aetna Life Insurance Company	FL	-	-	(\$211.30)
30252	Health Options, Inc.	FL	(\$947,795.72)	-	(\$30,502.27)
33993	BeHealthy Florida, Inc.	FL	-	-	(\$68.37)
35783	Humana Medical Plan, Inc.	FL	-	-	(\$7,820.93)
36194	Health First Commercial Plans, Inc.	FL	(\$33,904.98)	(\$402.83)	(\$575.26)
40572	Oscar Insurance Company of Florida	FL	(\$526,039.45)	(\$412.94)	-
42204	All Savers Insurance Company	FL	-	-	(\$24.10)
43839	UnitedHealthcare Insurance Company	FL	-	-	(\$21,497.28)
48121	Cigna Health and Life Insurance Company	FL	\$1,778,979.57	-	
54172	Molina Healthcare of Florida, Inc.	FL	(\$28,287.70)	-	-
56503	Florida Health Care Plan, Inc.	FL	(\$60,829.98)	(\$85.21)	(\$1,918.35)
66966	Capital Health Plan	FL	(\$5,697.81)	-	(\$5,250.06)
68398	UnitedHealthcare Inc.	FL	(\$31,900.77)	-	(\$13,093.72)
80779	Neighborhood Health Partnership, Inc.	FL	-	_	(\$19,740.08)
86382	Sunshine State Health Plan	FL	(\$51,266.44)	_	
92120	Coventry Health Plan of Florida, Inc.	FL	(\$10,780.30)	_	_
	Humana Health Insurance Company of FL,		(\$10,700.00)		(\$2.12.2.2)
99308	Inc.	FL	-	-	(\$3,195.27)

HIOS ID	HIOS INSURANCE COMPANY NAME	STATE	INDIVIDUAL, NON- CATASTROPHIC RADV ADJUSTMENT AMOUNT	INDIVIDUAL, CATASTROPHIC RADV ADJUSTMENT AMOUNT	SMALL GROUP RADV ADJUSTMENT AMOUNT
13535	UnitedHealthcare Insurance Company	GA	-	-	(\$351,683.04)
15105	Cigna HealthCare of Georgia, Inc.	GA	\$452,584.62	-	-
30552	UnitedHealthcare of the River Valley	GA	-	-	(\$96,147.90)
37001	Humana Insurance Company	GA	-	-	\$81,629.42
38146	Bright Health Company of Georgia	GA	(\$66,972.81)	(\$187.05)	-
43802	UnitedHealthcare of Georgia, Inc.	GA	(\$40,104.68)	-	(\$48,731.73)
49046	Blue Cross Blue Shield Healthcare Plan of Georgia, Inc.	GA	(\$515,864.48)	(\$4,964.69)	(\$138,786.04)
50491	Cigna Health and Life Insurance Company	GA	-	-	\$934,830.26
58081	Oscar Health Plan of Georgia	GA	\$1,808,466.34	\$861.75	-
60224	CareSource Georgia Co.	GA	(\$195,106.67)	-	-
70893	Ambetter of Peach State Inc.	GA	(\$2,531,179.98)	-	-
82302	Kaiser Permanente Insurance Company	GA	-	-	(\$11,106.70)
82824	Aetna Health Inc. (a GA corp.)	GA	(\$90,674.99)	-	(\$5,506.61)
83761	Alliant Health Plans	GA	(\$247,865.82)	(\$192.38)	(\$39,995.63)
83978	Aetna Life Insurance Company	GA		(\$1)=:00)	(\$8,023.73)
89942	Kaiser Foundation Health Plan of GA	GA	\$1,473,155.26	\$4,783.95	\$167,776.81
90617	Friday Health Plans of Georgia Inc	GA	(\$46,437.05)	(\$301.54)	(\$488.22)
93332	Humana Employers Health Plan of GA, Inc.	GA	(\$10,157.05)	(\$501.51)	(\$483,767.15)
18350	Hawaii Medical Service Association	HI	\$0.00	\$0.00	\$0.00
54179	UnitedHealthcare Insurance Company	HI		φ0.00	\$0.00
56682	Hawaii Medical Assurance Association	HI		-	\$0.00
60612	Kaiser Foundation Health Plan of Hawaii	HI	\$0.00	-	\$0.00
95366	University Health Alliance	HI	\$0.00	-	\$0.00
18973	Aetna Health of Iowa Inc.	IA		-	\$0.00
25896	Wellmark Health Plan of Iowa, Inc	IA	\$0.00		\$0.00
27651	Quartz Health Plan Corporation	IA	\$0.00	-	\$0.00
45720	HealthPartners UnityPoint Health	IA	-		\$0.00
45819	Oscar Insurance Company	IA	\$0.00	\$0.00	\$0.00
50735	Medical Associates Health Plan, Inc.	IA	\$0.00	\$0.00	\$0.00
50755	UnitedHealthcare Plan of the River Valley,	IA	-	-	\$0.00
56610	Inc. Wellmark, Inc	IA	-	-	\$0.00
72160		IA	-	-	\$0.00
74980	Avera Health Plans, Inc.	IA	-	-	\$0.00
77638	Health Alliance Midwest, Inc.	IA	-	-	\$0.00
78252	Aetna Life Insurance Company	IA	-	-	\$0.00
85930	Sanford Health Plan	IA	-	-	\$0.00
88678	UnitedHealthcare Insurance Company	IA	-	-	\$0.00
93078	Medica Insurance Company	IA	\$0.00	\$0.00	\$0.00
26002	SelectHealth	ID	\$50,668.90	\$0.00	\$0.00
38128	Mountain Health Cooperative	ID	\$12,056.46	\$0.00	\$0.00
44648	Regence BlueShield of Idaho	ID	\$13,958.54	-	\$0.00
50118	UnitedHealthcare Insurance Company	ID	- -	-	\$0.00
60597	PacificSource Health Plans	ID	\$2,688.00	\$0.00	\$0.00
61589	Blue Cross of Idaho Health Service, Inc.	ID	\$39,614.03	\$0.00	\$0.00
91278	Molina Healthcare of Idaho, Inc.	ID	(\$118,985.94)		-
11574	Oscar Health Plan, Inc.	IL	(\$4.89)	\$0.00	-
20129	Health Alliance Medical Plans, Inc.	IL	(\$198.33)	\$0.00	\$0.00
21925	Quartz Health Insurance Corporation	IL	-	-	\$0.00
24301	Medical Associates Health Plan, Inc.	IL	-	-	\$0.00
27833	Celtic Insurance Company	IL	(\$128.64)	-	-
32355	Molina Healthcare of Illinois, Inc.	IL	(\$1.93)	-	-
34446	UnitedHealthcare Insurance Company of the River Valley	IL	-	-	\$0.00
36096	Blue Cross Blue Shield of Illinios	IL	(\$1,135.05)	\$0.00	\$0.00

42529UnitedHealthcare of Illinois, Inc.IL44522Bright Health Insurance Company of IllinoisIL52129Cigna Health and Life Insurance CompanyIL53882Cigna HealthCare of Illinois, Inc.IL54322MercyCare HMO, Inc.IL58239UnitedHealthcare Plan of the River Valley, Inc.IL58288Humana Health PlanIL65280SSM Health PlanIL68303Humana Insurance CompanyIL72547Aetna Life Insurance CompanyIL85773Quartz Health Benefit Plans CorporationIL92476IllinoisIL99129Aetna Health Inc. (a PA corp.)IL		(\$13.56) (\$48.95) - \$1,552.46 (\$5.56) - (\$2.53) - (\$12.88) -	- \$0.00 - - - - - - - - - - - - - - - - - -	\$0.00 - \$0.00 - \$0.00 \$0.00 - \$0.00 \$0.00 \$0.00 \$0.00 \$0.00
52129Cigna Health and Life Insurance CompanyIL53882Cigna HealthCare of Illinois, Inc.IL54322MercyCare HMO, Inc.IL58239UnitedHealthcare Plan of the River Valley, Inc.IL58288Humana Health PlanIL65280SSM Health PlanIL68303Humana Insurance CompanyIL72547Aetna Life Insurance CompanyIL85773Quartz Health Benefit Plans CorporationIL92476UnitedHealthcare Insurance Company of IllinoisIL99129Aetna Health Inc. (a PA corp.)IL		\$1,552.46 (\$5.56) - (\$2.53) -	- - - - \$0.00 - -	- \$0.00 \$0.00 - \$0.00 \$0.00 \$0.00
52129Cigna Health and Life Insurance CompanyIL53882Cigna HealthCare of Illinois, Inc.IL54322MercyCare HMO, Inc.IL58239UnitedHealthcare Plan of the River Valley, Inc.IL58288Humana Health PlanIL65280SSM Health PlanIL68303Humana Insurance CompanyIL72547Aetna Life Insurance CompanyIL85773Quartz Health Benefit Plans CorporationIL92476UnitedHealthcare Insurance Company of IllinoisIL99129Aetna Health Inc. (a PA corp.)IL		\$1,552.46 (\$5.56) - (\$2.53) -	- - \$0.00 - -	- \$0.00 \$0.00 - \$0.00 \$0.00 \$0.00
53882Cigna HealthCare of Illinois, Inc.IL54322MercyCare HMO, Inc.IL58239UnitedHealthcare Plan of the River Valley, Inc.IL58288Humana Health PlanIL65280SSM Health PlanIL68303Humana Insurance CompanyIL72547Aetna Life Insurance CompanyIL85773Quartz Health Benefit Plans CorporationIL92476UnitedHealthcare Insurance Company of IllinoisIL99129Aetna Health Inc. (a PA corp.)IL		(\$5.56) - - - - - - - -	- - \$0.00 - -	- \$0.00 \$0.00 - \$0.00 \$0.00 \$0.00
54322MercyCare HMO, Inc.IL58239UnitedHealthcare Plan of the River Valley, Inc.IL58288Humana Health PlanIL65280SSM Health PlanIL68303Humana Insurance CompanyIL72547Aetna Life Insurance CompanyIL85773Quartz Health Benefit Plans CorporationIL92476UnitedHealthcare Insurance Company of IllinoisIL99129Aetna Health Inc. (a PA corp.)IL		(\$5.56) - - - - - - - -	- - \$0.00 - -	\$0.00 \$0.00 - \$0.00 \$0.00 \$0.00
58239UnitedHealthcare Plan of the River Valley, Inc.IL58288Humana Health PlanIL65280SSM Health PlanIL68303Humana Insurance CompanyIL72547Aetna Life Insurance CompanyIL85773Quartz Health Benefit Plans CorporationIL92476UnitedHealthcare Insurance Company of IllinoisIL99129Aetna Health Inc. (a PA corp.)IL		- (\$2.53) -	-	\$0.00 - \$0.00 \$0.00 \$0.00
65280       SSM Health Plan       IL         68303       Humana Insurance Company       IL         72547       Aetna Life Insurance Company       IL         85773       Quartz Health Benefit Plans Corporation       IL         92476       UnitedHealthcare Insurance Company of Illinois       IL         99129       Aetna Health Inc. (a PA corp.)       IL		-	-	- \$0.00 \$0.00 \$0.00
68303       Humana Insurance Company       IL         72547       Aetna Life Insurance Company       IL         85773       Quartz Health Benefit Plans Corporation       IL         92476       UnitedHealthcare Insurance Company of Illinois       IL         99129       Aetna Health Inc. (a PA corp.)       IL		-	-	\$0.00 \$0.00
72547       Aetna Life Insurance Company       IL         85773       Quartz Health Benefit Plans Corporation       IL         92476       UnitedHealthcare Insurance Company of Illinois       IL         99129       Aetna Health Inc. (a PA corp.)       IL			- - \$0.00 -	\$0.00 \$0.00
85773       Quartz Health Benefit Plans Corporation       IL         92476       UnitedHealthcare Insurance Company of Illinois       IL         99129       Aetna Health Inc. (a PA corp.)       IL		- (\$12.88)	- \$0.00 -	\$0.00
92476UnitedHealthcare Insurance Company of IllinoisIL99129Aetna Health Inc. (a PA corp.)IL		(\$12.88)	\$0.00	
924/6IllinoisIL99129Aetna Health Inc. (a PA corp.)IL		-	-	\$0.00
				÷:::0
		-	-	\$0.00
17575 Anthem Insurance Companies, Inc. IN		\$0.00	-	\$0.00
33380 Indiana University Health Plans, Inc. IN		-	-	\$0.00
35755 US Health and Life Insurance Company IN		\$0.00	-	-
36373 All Savers IN		-	-	\$0.00
43442 Humana Health Plan IN		-	-	\$0.00
50816 Physicians Health Plan of Northern Indiana, IN Inc.		-	-	\$0.00
54192 CareSource Indiana, Inc. IN		\$0.00	-	-
67920 Southeastern Indiana Health Organization IN		-	-	\$0.00
69529 UnitedHealthcare of Kentucky IN		-	-	\$0.00
72850 UnitedHealth Care Insurance Company IN		-	-	\$0.00
76179 Celtic Insurance Company IN		\$0.00	-	-
99791 Humana Insurance Company IN		-	-	\$0.00
18558 Blue Cross and Blue Shield of Kansas, Inc. KS	6 (1	\$290,865.70)	-	(\$29,656.39)
19968 Humana Insurance Company KS	5	-	-	(\$4,262.39)
32542 US Health and Life Insurance Company KS	5	\$665,804.62	-	-
34368 Celtic Insurance Company KS	6 (1	\$367,794.14)	-	-
39520 Medica Insurance Company KS	5	(\$17,089.50)	\$0.00	-
43490 Oscar Insurance Company KS	5	(\$8,170.05)	\$0.00	-
49857 Humana Health Plan, Inc. KS		-	-	(\$59.30)
57850 Aetna Health Inc. (a PA corp.) KS		-	-	(\$1.21)
76763 Cigna Health and Life Insurance Company KS	5	\$41,021.37	-	\$45,718.46
84600 Aetna Life Insurance Company KS		-	-	(\$29.88)
94248 Blue Cross and Blue Shield of Kansas City KS	5	(\$22,906.56)	-	(\$6,810.86)
94968 UnitedHealthcare Insurance Company KS		-	-	(\$4,898.44)
15411 Humana Health Plan KY		-	-	\$0.00
23671 UnitedHealthcare of Kentucky KY		-	-	\$0.00
28773 UnitedHealthcare Insurance Company KY		-	-	\$0.00
34822 Aetna Health Inc. (a PA corp.) KY		-	-	\$0.00
36239 Anthem Health Plans of Kentucky, Inc. KY		\$0.00	\$0.00	\$0.00
45636 CareSource Kentucky Co. KY		\$0.00	\$0.00	-
45920 UnitedHealthcare of Ohio KY		-	-	\$0.00
72001 WellCare Health Plans of Kentucky, Inc. KY		\$0.00	-	-
73891 Molina Healthcare of Kentucky, Inc. KY		\$0.00	-	-
19636 HMO Louisiana, Inc. LA		2,224,078.68	-	\$2,270,095.17
44965 Humana Health Benefit Plan of LA, Inc. LA		-	-	\$109,395.14
53946 UnitedHealthcare Insurance Company of the LA River Valley		-	-	\$169,846.65
61604 Louisiana Healthcare Connections Inc. LA		\$844,939.81	-	-
67243 Vantage Health Plan, Inc. LA		,145,854.42)	-	(\$167,013.27)

HIOS ID	HIOS INSURANCE COMPANY NAME	STATE	INDIVIDUAL, NON- CATASTROPHIC RADV ADJUSTMENT AMOUNT	INDIVIDUAL, CATASTROPHIC RADV ADJUSTMENT AMOUNT	SMALL GROUP RADV ADJUSTMENT AMOUNT
69842	UnitedHealthcare Insurance Company	LA	\$30,459.93	-	\$215,199.01
97176	Louisiana Health Service & Indemnity Company	LA	(\$1,866,356.51)	-	(\$2,597,522.91)
98780	CHRISTUS Health Plan Louisiana	LA	(\$87,267.47)	-	-
23620	UnitedHealthcare Insurance Company	MD		-	(\$86,621.67)
28137	CareFirst BlueChoice, Inc.	MD	(\$3,607,378.47)	(\$10,970.53)	(\$871,563.93)
31112	UnitedHealthcare of the Mid-Atlantic, Inc.	MD		-	(\$134,485.11)
45532	CFMI, Inc.	MD	(\$536,479.20)	_	(\$43,901.48)
65635	MAMSI Life and Health Insurance Company	MD	(\$550,179.20)	-	(\$61,529.68)
66516	Aetna Health Inc. (a PA corp.)	MD		-	(\$7,930.32)
70767	Aetna Life Insurance Company	MD			\$3,718.12
72375	Optimum Choice, Inc.	MD	(\$225,246.97)	-	(\$47,061.52)
12313	Kaiser Foundation Health Plan of the Mid-	MD	(\$223,240.97)	-	, · · /
90296	Atlantic States	MD	\$4,747,669.70	\$10,970.54	\$1,336,574.89
94084	GHMSI, Inc.	MD	(\$378,565.03)	-	(\$87,199.28)
11593	HPHC Insurance Company, Inc.	ME	-	-	\$281,513.21
33653	Maine Community Health Options	ME	\$757,824.43	\$414.06	\$186,387.40
48396	Anthem Health Plans of Maine, Inc.	ME	\$1,818,745.28	\$6,101.26	\$1,102,396.49
53357	Aetna Life Insurance Company	ME	-	-	\$10,924.09
65667	UHC of New England, Inc.	ME	-	-	\$8,254.70
73250	Aetna Health Inc. (a ME corp.)	ME	-	-	\$87.45
90214	UnitedHealthcare Insurance Company	ME	-	-	\$247,790.10
96667	HARVARD PILGRIM HEALTH CARE, INC.	ME	(\$2,576,569.83)	(\$6,515.32)	(\$1,837,353.40)
15560	Blue Cross Blue Shield of Michigan	MI	(\$385,932.74)	(\$46.82)	(\$201,062.97)
20662	PHP Insurance Company	MI	-	-	\$22,225.17
23592	Paramount Care of Michigan	MI	-	-	(\$180.57)
29241	Priority Health	MI	-	-	(\$3,834.06)
29698	Priority Health	MI	(\$597,801.82)	-	(\$83,104.99)
37651	Health Alliance Plan of Michigan	MI	(\$9,838.41)	(\$4.87)	(\$17,958.21)
40047	Molina Healthcare of Michigan, Inc.	MI	\$1,023,678.70	(\$ 1107)	(\$17,300.21)
58594	Meridian Health Plan of Michigan	MI	(\$101,595.67)	-	_
58996	US Health and Life Insurance Company	MI	\$19,111.89	_	
60829	Physicians Health Plan	MI	\$738,485.80	\$493.24	\$438,218.71
62294	Humana Insurance Company	MI	\$756,465.60	\$ <del>4</del> 75.24	(\$258.22)
63631	UnitedHealthcare Insurance Company	MI	-	-	(\$11,269.63)
67577	Alliance Health and Life Insurance Company	MI	(\$11,244.77)	(\$0.51)	(\$19,611.25)
71667	UHC Community Plan, Inc.	MI	(\$11,244.77)	(\$0.31)	(\$1,698.30)
74917	McLaren Health Plan Community	MI	(\$26,996.06)	(\$0.44)	(\$1,408.84)
77739	Oscar Insurance Company	MI	(\$102,675.03)	(\$373.40)	(#1,100.01)
95233	Paramount Insurance Company	MI	(\$102,075.05)	(\$373.40)	(\$154.42)
93233	Blue Care Network of Michigan	MI	(\$537,100.67)	(\$67.20)	(\$119,902.23)
25198	United Healthcare Insurance Company	MN	(\$337,100.07)	(\$07.20)	\$269,785.91
31616	Medica Insurance Company		\$0.00	\$0.00	
34102		MN MN	\$0.00	\$0.00	(\$50,909.62)
	GHI PCPSM_INC	MN MN	\$0.00	\$0.00	(\$01.200.02)
49316	BCBSM, INC.	MN	-	-	(\$91,398.02)
52346	Sanford Health Plan HMO MINNESOTA	MN	- ¢0.00	-	(\$255.15)
57129		MN	\$0.00	- •	(\$6,009.22)
70373	Quartz Health Plan MN Corporation	MN	\$0.00	\$0.00	(\$870.96)
79888	HealthPartners, Inc.	MN	-	-	(\$82,839.29)
85654	HealthPartners Insurance Company	MN	-	-	(\$3,044.36)
85736	UCare Minnesota	MN	\$0.00	\$0.00	-
88102	PreferredOne Insurance Company	MN	\$0.00	-	(\$34,282.61)
96859	UnitedHealthcare of Illinois, Inc.	MN	-	-	(\$176.96)
30613	Humana Insurance Company	MO	-	-	(\$7,452.13)

HIOS ID	HIOS INSURANCE COMPANY NAME	STATE	INDIVIDUAL, NON- CATASTROPHIC RADV ADJUSTMENT AMOUNT	INDIVIDUAL, CATASTROPHIC RADV ADJUSTMENT AMOUNT	SMALL GROUP RADV ADJUSTMENT AMOUNT
32753	Healthy Alliance Life Insurance Company (HALIC)	МО	(\$1,777,522.88)	\$0.00	(\$32,049.59)
32898	Aetna Health Inc. (a PA corp.)	MO	-	-	(\$113.50)
34762	Blue Cross and Blue Shield of Kansas City	MO	(\$371,575.15)	-	(\$66,584.34)
47840	SSM Health Insurance Company	MO	(\$192,646.10)	\$0.00	-
48161	Aetna Life Insurance Company	MO	(\$91,452.17)	-	(\$437.27)
53461	Medica Insurance Company	MO	(\$770,340.33)	\$0.00	-
69512	Oscar Insurance Company	MO	(\$181,538.72)	\$0.00	-
74483	Cigna Health and Life Insurance Company	MO	\$10,475,254.53	-	\$402,078.65
95426	UnitedHealthcare Insurance Company	MO	-	-	(\$291,602.18)
96384	Cox Health Systems Insurance Company	MO	(\$27,625.87)	-	(\$3,839.76)
99723	Celtic Insurance Company	MO	(\$7,062,553.24)	-	-
11721	Blue Cross & Blue Shield of Mississippi	MS	(\$199,854.68)	-	(\$15,080.91)
14624	Vantage Health Plan, Inc.	MS	(\$14,787.52)	-	-
26781	All Savers Insurance Company	MS	-	-	(\$15.28)
48963	Humana Insurance Company	MS	-	-	\$17,137.04
56766	Cigna Health and Life Insurance Company	MS	\$2,328,071.10	-	-
61794	UnitedHealthcare Life Insurance Company	MS	-	-	(\$344.67)
79975	Molina Healthcare of Mississippi, Inc.	MS	(\$225,136.19)	-	-
90714	Ambetter of Magnolia Inc.	MS	(\$1,888,292.71)	-	-
98805	UnitedHealthcare Insurance Company	MS	-	-	(\$1,696.23)
23603	PacificSource Health Plans	MT	\$0.00	-	\$23,979.86
30751	Blue Cross and Blue Shield of Montana	MT	\$0.00	\$0.00	\$44,148.47
32225	Montana Health Cooperative	MT	\$0.00	\$0.00	\$6,122.87
46621	UnitedHealthcare Insurance Company	MT	-	-	(\$74,251.31)
11512	Blue Cross Blue Shield of North Carolina	NC	\$18,112,329.08	\$38,314.03	\$4,694,413.36
17414	AmeriHealth Caritas North Carolina, Inc.	NC	(\$13,657.63)	-	-
37900	Bright Health Company of North Carolina	NC	(\$8,664,940.79)	(\$33,008.11)	-
43283	FirstCarolinaCare Insurance Company	NC	-	-	(\$50,418.47)
44007	Celtic Insurance Company	NC	(\$29,428.37)	-	-
54332	UnitedHealthcare of North Carolina, Inc.	NC	(\$3,093,960.99)	-	(\$2,074,288.89)
58658	UnitedHealthcare Insurance Company of the River Valley	NC	-	-	(\$654,213.93)
61644	Aetna Life Insurance Company	NC	-	-	(\$57,179.94)
61671	Aetna Health Inc. (a PA corp.)	NC	(\$1,449,947.04)	-	(\$3,393.71)
69347	UnitedHealthcare Insurance Company	NC	-	-	(\$1,854,918.59)
69803	Oscar Health Plan of North Carolina, Inc.	NC	(\$28,807.65)	-	-
73943	Cigna Healthcare of North Carolina, Inc.	NC	(\$1,326,309.43)	-	-
77264	Ambetter of North Carolina Inc.	NC	(\$2,501,877.48)	-	-
77320	Friday Health Plans of North Carolina, Inc.	NC	(\$1,003,399.91)	(\$5,305.97)	-
37160	Blue Cross Blue Shield of North Dakota	ND	\$0.00	\$0.00	\$0.00
39364	Medica Insurance Company	ND	-	-	\$0.00
72680	HealthPartners Insurance Company	ND	-	-	\$0.00
73751	Medica Health Plans	ND	\$0.00	\$0.00	-
76311	United Healthcare Insurance Company	ND	-	-	\$0.00
89364	Sanford Health Plan	ND	\$0.00	\$0.00	\$0.00
20305	Medica Insurance Company	NE	\$0.00	\$0.00	(\$123.44)
26289	Nebraska Total Care, Inc.	NE	\$0.00	-	-
29678	Blue Cross and Blue Shield of Nebraska	NE	-	-	(\$1,364.34)
44751	UnitedHealthcare of the Midlands, Inc.	NE	-	-	\$2,156.77
57424	Oscar Insurance Company	NE	\$0.00	-	-
59699	Aetna Life Insurance Company	NE	-	-	(\$0.06)
73102	UnitedHealthcare Insurance Company	NE	-	-	(\$668.87)
83653	Bright Health Insurance Company	NE	\$0.00	\$0.00	-

HIOS ID	HIOS INSURANCE COMPANY NAME	STATE	INDIVIDUAL, NON- CATASTROPHIC RADV ADJUSTMENT AMOUNT	INDIVIDUAL, CATASTROPHIC RADV ADJUSTMENT AMOUNT	SMALL GROUP RADV ADJUSTMENT AMOUNT
51889	UnitedHealthCare	NH	-	-	\$2,399.22
57601	Anthem Health Plans of New Hampshire	NH	-	-	\$20,361.17
59025	Harvard Pilgrim HealthCare	NH	\$0.00	\$0.00	\$77,818.44
71616	Harvard Pilgrim HealthCare	NH	-	-	\$12,973.82
75841	Celtic Insurance Company	NH	\$0.00	-	-
86365	UnitedHealthcare Freedom Insurance Company	NH	-	-	(\$244,420.70)
96751	Matthew Thornton Health Plan, Inc.	NH	\$0.00	\$0.00	\$130,868.19
13953	Horizon Healthcare of New Jersey, Inc.	NJ	(\$249.37)	-	(\$2,943.69)
17970	WellCare Health Insurance Company of New Jersey, Inc.	NJ	(\$8,917.61)	-	-
23818	Oscar Garden State Insurance Corporation	NJ	(\$714,211.32)	(\$12,087.38)	(\$41,721.41)
48834	Oxford Health Plans (NJ), Inc.	NJ	-	-	(\$1,587.43)
77263	Oxford Health Insurance (NJ), Inc.	NJ	(\$5,022.06)	-	(\$296,085.57)
77606	AmeriHealth HMO, Inc.	NJ	(\$6,586.05)	-	(\$12,277.93)
91661	Horizon Healthcare Services, Inc.	NJ	\$1,025,395.65	\$11,411.73	\$479,713.95
91762	AmeriHealth Insurance Company of New Jersey	NJ	(\$290,409.24)	\$675.65	(\$125,097.88)
19722	Molina Healthcare of New Mexico, Inc.	NM	\$0.00	-	-
39006	Western Sky Community Care, Inc.	NM	\$0.00	-	-
42776	True Health New Mexico	NM	\$0.00	-	\$0.00
52744	Presbyterian Insurance Company	NM	-	-	\$0.00
57173	Presbyterian Health Plan	NM	\$0.00	-	\$0.00
65428	UnitedHealthcare of New Mexico	NM	-	-	\$0.00
75605	Blue Cross Blue Shield of New Mexico	NM	\$0.00	-	\$0.00
75787	Friday Health Plans of Colorado, Inc.	NM	\$0.00	-	\$0.00
90762	UnitedHealthcare Insurance Company	NM	-	-	\$0.00
16698	Prominence Health Plan	NV	-	-	\$0.00
19298	AHI	NV	-	-	\$0.00
27990	Aetna Life Insurance Company	NV	-	-	\$0.00
33670	Rocky Mountain Hospital and Medical Service, Inc. (PPO)	NV	-	\$0.00	\$0.00
41094	Hometown Health Plan Inc.	NV	\$8,700.02	\$0.00	\$0.00
45142	SilverSummit Healthplan Inc.	NV	\$38,842.99	-	-
60156	HMO Colorado, Inc. dba HMO Nevada	NV	\$26,507.10	\$0.00	\$0.00
65779	Aetna Health of Utah Inc.	NV	(\$230,487.99)	-	-
68524	Prominence Preferred Health Insurance Company	NV	-	-	\$0.00
74222	UnitedHealthcare Insurance Company	NV	-	-	\$0.00
82461	Friday Health Plans of Nevada, Inc.	NV	\$34,122.89	\$0.00	\$0.00
83198	Sierra Life and Health insurance Co.	NV	\$25,347.98	\$0.00	\$0.00
84445	SelectHealth	NV	\$10,716.78	-	\$0.00
85266	Hometown Health Providers Insurance Company	NV	\$8,735.52	-	\$0.00
95865	Health Plan of Nevada, Inc.	NV	\$77,514.76	\$0.00	\$0.00
11177	MetroPlus Health Plan Inc.	NY	\$82,373.80	-	\$2,690.82
17210	Aetna Life Insurance Company	NY	(\$4,065.23)	-	(\$959,882.79)
18029	Independent Health Benefits Corporation	NY	\$51,003.41	\$94.43	\$315,386.74
20984	EmblemHealth Insurance Company	NY	-	-	\$30,955.56
25303	New York Quality Healthcare Corporation	NY	\$638,512.36	\$5,551.37	-
36346	Highmark BlueShield of Northeastern New York	NY	\$70,293.61	-	\$427,197.90
41046	Empire BlueCross BlueShield HealthPlus	NY	(\$908,204.17)	(\$5,266.89)	-
44113	Empire HealthChoice Assurance, Inc.	NY	-	-	\$679,098.83

HIOS ID	HIOS INSURANCE COMPANY NAME	STATE	INDIVIDUAL, NON- CATASTROPHIC RADV ADJUSTMENT AMOUNT	INDIVIDUAL, CATASTROPHIC RADV ADJUSTMENT AMOUNT	SMALL GROUP RADV ADJUSTMENT AMOUNT
49526	Highmark BlueCross BlueShield of Western New York	NY	\$630,305.93	-	\$6,613,696.43
54235	UHC	NY	\$73,935.72	\$226.16	-
54297	UHIC	NY	\$989.83	-	\$6,871.17
56184	MVP Health Plan, Inc.	NY	\$167,923.88	\$555.45	\$69,587.12
61405	Healthfirst Insurance Company, Inc.	NY	\$5,364.07	-	\$225,379.81
68485	Aetna Health Insurance Company	NY	-	-	\$1,407.13
74289	Oscar Insurance Corporation	NY	\$91,473.55	\$10,323.43	\$38,911.50
78124	Excellus Health Plan, Inc	NY	\$183,031.60	\$2,754.52	\$1,590,794.82
85629	OHI	NY	-	-	\$6,831,538.22
88582	Health Insurance Plan of New York	NY	\$116,478.83	\$641.60	\$271,570.19
89846	MVP Health Services Corp.	NY	-	-	\$520,963.64
91237	Healthfirst PHSP, Inc.	NY	\$939,182.40	\$1,312.59	-
92551	CDPHP Universal Benefits, Inc.	NY	-	-	(\$11,762,100.29)
94788	Capital District Physicians Health Plan, Inc.	NY	(\$2,138,599.73)	(\$16,192.65)	(\$4,904,066.72)
28162	AultCare Insurance Company	OH	\$21,496.97	\$0.00	\$259.33
29276	Community Insurance Company	OH	\$114,555.35	\$0.00	\$5,746.14
29341	Oscar Buckeye State Insurance Corporation	OH	\$36,185.88	\$0.00	-
33232	UnitedHealthcare Insurance Company of the River Valley	ОН	-	-	\$96.88
33931	UnitedHealthcare of Ohio, Inc.	OH	-	-	\$74.29
41047	Buckeye Community Health Plan	OH	(\$830,363.20)	-	-
45845	Oscar Insurance Corporation of Ohio	OH	\$68,650.82	\$0.00	-
46400	Sidecar Health Insurance Company	OH	\$391.19	-	-
52664	Summa Insurance Company	OH	\$18,864.97	\$0.00	\$170.46
56726	UnitedHealthcare Insurance Company	OH	-	-	\$476.77
61724	UnitedHealthcare Life Insurance Company	OH	-	-	\$3,668.25
64353	Molina Healthcare of Ohio, Inc.	OH	\$186,682.11	-	-
66083	Humana Health Plan of OH, Inc.	OH	-	-	\$650.83
67129	Aetna Life Insurance Company	OH	- ¢0 (00 0(	-	(\$15,443.67)
74313 77552	Paramount Insurance Company CareSource	OH OH	\$8,698.86 \$187,007.62	-	\$227.29
80627	Medical Mutual of Ohio	OH	\$187,007.02	-	\$2,066,08
83396	The Health Plan of West Virginia, Inc.	OH	\$521.06		\$3,966.98 \$51.47
84867	Aetna Health Inc. (a PA corp.)	OH	\$521.00	-	\$16.06
97596	Humana Insurance Company	OH			\$32.02
98810	THP Insurance Company	OH			\$6.81
99969	Medical Health Insuring Corp of Ohio	OH	\$187,308.16	\$0.00	
21333	Medica Insurance Company	OK	\$67,920.83	\$394.55	
40463	Bright Health Insurance Company (Oklahoma)	OK	(\$1,425,153.22)	(\$2,819.32)	-
45480	UnitedHealthcare of Oklahoma, Inc.	OK	\$8,459.59	-	\$0.00
62505	Celtic Insurance Company	OK	\$375,353.41	-	-
66946	Aetna Life Insurance Company	OK	-	-	\$0.00
76275	Aetna Health Inc. (a PA corp.)	OK	-	-	\$0.00
85757	UnitedHealthcare Insurance Company	OK	-	-	\$0.00
87571	Blue Cross Blue Shield of Oklahoma	OK	\$901,135.34	\$1,726.31	\$0.00
87698	CommunityCare Life and Health Insurance Company	OK	-	-	\$0.00
91538	Friday Health Insurance Company, Inc.	OK	\$19,284.76	\$104.11	\$0.00
91908	Oscar Insurance Company	OK	\$15,021.09	\$24.30	-
98905	CommunityCare HMO, Inc.	OK	\$37,978.18	\$570.05	\$0.00
10091	PacificSource Health Plans	OR	(\$612,935.22)	\$0.00	(\$293,591.61)
10940	Health Net Health Plan of Oregon, Inc.	OR		-	(\$99,017.87)
33375	Samaritan Health Plan	OR	-	-	(\$2,611.15)

HIOS ID	HIOS INSURANCE COMPANY NAME	STATE	INDIVIDUAL, NON- CATASTROPHIC RADV ADJUSTMENT AMOUNT	INDIVIDUAL, CATASTROPHIC RADV ADJUSTMENT AMOUNT	SMALL GROUP RADV ADJUSTMENT AMOUNT
39424	Moda Health Plan, Inc	OR	(\$768,286.22)	-	(\$134,704.23)
56707	Providence Health Plans	OR	(\$1,211,876.47)	-	(\$1,329,523.54)
63474	BridgeSpan Health Company	OR	(\$19,388.87)	-	-
	Kaiser Foundation Health Plan of the				
71287	Northwest	OR	\$2,281,297.27	-	\$1,501,647.96
77969	Regence BlueCross BlueShield of Oregon	OR	\$331,189.52	-	\$637,091.87
90175	UnitedHealthcare Insurance Company	OR	-	-	(\$279,291.47)
13401	Cigna Life and Health Insurance Company	PA	\$140,514.19	-	-
16322	UPMC HEALTH OPTIONS INC.	PA	(\$840,678.49)	(\$478.16)	(\$865,521.68)
18939	Aetna HealthAssurance Pennsylvania, Inc.	PA	-	-	(\$48.97)
22444	Geisinger Health Plan	PA	(\$198,438.34)	(\$91.46)	(\$24,665.97)
23489	UnitedHealthcare Insurance Company	PA	(+ + > + ), - + + + + + + + + + + + + + + + + + +	(******)	(\$155,504.30)
24872	UnitedHealthcare of Pennsylvania, Inc.	PA	-	-	(\$126,665.91)
31609	QCC Insurance Company, Inc.	PA	(\$352,174.85)	(\$915.93)	(\$750,371.98)
33709	Highmark Inc.	PA	(\$569,813.95)	(\$1,619.43)	(\$64,281.18)
33871	Keystone Health Plan East	PA	(\$909,810.08)	(\$1,019.15)	(\$903,080.83)
33906	Aetna Life Insurance Company	PA	(\$909,010.00)		(\$1,061.24)
45127	Capital Advantage Assurance Company	PA	(\$341,444.08)	(\$437.44)	(\$272,487.28)
53789	Keystone Health Plan Central	PA	(\$3,577.10)	(\$153.79)	(\$530.45)
55957	First Priority Life Insurance Co.	PA	(\$5,577.10)	(\$155.77)	\$123,752.38
62560	UPMC HEALTH COVERAGE INC.	PA	(\$24,265.34)	(\$14.56)	(\$62,224.02)
64844	Aetna Health Inc. (a PA corp.)	PA	(\$24,203.34)	(\$14.50)	(\$1,887.82)
67430	UPMC HEALTH BENEFITS INC.	PA	-	-	(\$1,887.82)
70194	Highmark Health Insurance Co. (HHIC)	PA	-	-	(\$4,238.27)
75729	Geisinger Quality Options	PA PA	(\$47,538.84)	-	(\$127,615.95)
79279	Highmark Coverage Advantage	PA PA	\$382,670.71	- ¢1.446.06	
79279	<u> </u>	PA PA		\$1,446.96	\$192,439.35
82795	Highmark Benefits Group	PA PA	\$2,841,415.55	\$2,511.61	\$3,074,246.87
	Capital Advantage Insurance Company First Priority Health		-	(\$155.29)	(\$2,582.71)
83731		PA	(\$196.03)	-	-
86199	Pennsylvania Health & Wellness, Inc.	PA	(\$54,421.94)	- (¢02.52)	-
98517	Oscar Health Plan of Pennsylvania, Inc.	PA	(\$22,241.48)	(\$92.53)	-
15287	Blue Cross & Blue Shield of Rhode Island	RI	\$0.00	-	\$0.00
26322	Tufts Insurance Company	RI	-	-	\$0.00
77514	Neighborhood Health Plan of Rhode Island	RI	\$0.00	-	\$0.00
79881	UnitedHealthcare of New England, Inc.	RI	-	-	\$0.00
90010	Tufts Associated Health Maintenance	RI	-	-	\$0.00
	Organization, Inc.				
90117	United HealthCare Insurance Company	RI	-	-	\$0.00
16985	Bright Health Company of South Carolina, Inc.	SC	\$0.00	\$0.00	-
22369	Aetna Life Insurance Company	SC	-	-	\$0.00
26065	BlueCross BlueShield of SC	SC	\$0.00	\$0.00	\$0.00
33764	UnitedHealthcare of South Carolina, Inc.	SC	-	-	\$0.00
38408	Aetna Health Inc. (a PA corp.)	SC	-	-	\$0.00
42326	Molina Healthcare of South Carolina, Inc.	SC	\$0.00	-	-
49532	BlueChoice HealthPlan Inc.	SC	\$0.00	\$0.00	\$0.00
57860	UnitedHealthcare Insurance Company	SC	-	-	\$0.00
64146	UnitedHealthcare Insurance Company of the River Valley	SC	-	-	\$0.00
79222	Absolute Total Care	SC	\$0.00	-	-
26911	HealthPartners Insurance Company	SD	-	-	\$18,395.74
31195	Sanford Health Plan	SD	\$0.00	\$0.00	\$544,034.72
50305	Wellmark of South Dakota, Inc	SD	-	-	(\$1,652,893.71)
60536	Avera Health Plans, Inc.	SD	\$0.00	\$0.00	\$1,040,004.61
00000		SD	÷	40.00	\$50,386.18

HIOS ID	HIOS INSURANCE COMPANY NAME	STATE	INDIVIDUAL, NON- CATASTROPHIC RADV ADJUSTMENT AMOUNT	INDIVIDUAL, CATASTROPHIC RADV ADJUSTMENT AMOUNT	SMALL GROUP RADV ADJUSTMENT AMOUNT
96594	Medica Insurance Company	SD	-	-	\$72.37
10958	UnitedHealthcare Insurance Company of the River Valley	TN	-	-	\$0.00
14002	BlueCross BlueShield of Tennessee, Inc.	TN	\$0.00	-	\$0.00
23552	Oscar Insurance Company	TN	\$0.00	\$0.00	-
31552	Aetna Life Insurance Company	TN	-	-	\$0.00
69443	UnitedHealthcare Insurance Company	TN	\$0.00	-	\$0.00
70111	Celtic Insurance Company	TN	\$0.00	-	-
82120	Humana Insurance Company	TN	-	-	\$0.00
97906	Bright Health Insurance Company of Tennessee	TN	\$0.00	\$0.00	-
99248	Cigna Health and Life Insurance Company	TN	\$0.00	-	\$0.00
17933	Moda Health Plan, Inc.	TX	(\$319,547.25)	-	-
20069	Oscar Insurance Company	TX	\$82,816.80	\$0.00	-
26539	SHA LLC dba FirstCare Health Plans	TX	\$16,116.71	-	-
27248	Community Health Choice	TX	\$130,500.22	-	-
29418	Celtic Insurance Company	TX	\$252,408.96	-	-
30609	Memorial Hermann Health Insurance Company	TX	-	-	\$1.66
32673	Humana Health Plan of TX, Inc.	TX	-	_	(\$9,140.29)
33602	Blue Cross Blue Shield of Texas	TX	\$614,442.62	\$0.00	\$8,062.97
37755	Baylor Scott & White Insurance Company	TX	\$384.71	-	\$63.12
40220	UnitedHealthcare of Texas, Inc.	TX	\$38,871.92	-	\$36.51
40788	Baylor Scott & White Health Plan	TX	\$30,179.86	-	\$129.91
45786	Molina Healthcare of Texas, Inc.	TX	\$93,857.94	-	-
54837	Friday Health Insurance Company, Inc.	TX	\$127,371.19	\$0.00	\$2.46
58840	Aetna Health Inc. (a TX corp.)	TX	\$6,813.99	-	-
63141	Humana Insurance Company	TX	-	-	\$36.71
63251	Community First Group Hospital Service Corporation	TX	(\$1,283,565.40)	-	-
66252	CHRISTUS Health Plan	TX	\$27,603.43	\$0.00	-
71837	Sendero Health Plans, Inc.	TX	\$13,542.70	-	-
75394	Texas Health + Aetna Health Insurance Company	TX	-	-	\$0.16
75655	Memorial Hermann Commercial Health Plan, Inc.	TX	-	-	\$5.17
87226	Superior Health Plan	TX	\$44,811.54	-	-
88435	Integon National Insurance Company	TX	-	-	\$0.69
91716	Aetna Life Insurance Company	TX	-	-	\$6.25
98312	Bright HealthCare Insurance Company of Texas	TX	\$123,389.90	\$0.00	-
98809	UnitedHealthcare Insurance Company	TX	-	-	\$794.84
18167	Molina Healthcare of Utah, Inc.	UT	(\$85,395.63)	-	-
22013	Regence BlueCross BlueShield of Utah	UT	\$1,319,388.54	-	\$1,797,810.63
32665	Angle Insurance Company of Utah	UT		-	(\$4,135.98)
34541	BridgeSpan Health Company	UT	(\$501.77)	-	-
39889	Bright Health Insurance Company	UT	(\$19,000.88)	\$0.00	-
42261	University of Utah Health Insurance Plans	UT	(\$87,766.83)	-	-
46958	Humana Insurance Company	UT	-	-	(\$1,444.85)
66413	UnitedHealthcare of Utah	UT	-	-	(\$6,418.72)
68781	SelectHealth	UT	(\$1,112,953.61)	\$0.00	(\$1,754,540.38)
81808	Cigna Health and Life Insurance Company	UT	(\$13,769.82)	-	-
97462	UnitedHealthcare Insurance Company	UT	-	-	(\$31,270.72)
10207	CareFirst BlueChoice, Inc.	VA	(\$296,086.02)	(\$4,414.24)	(\$303,645.44)
12028	Innovation Health Insurance Company	VA	-	-	(\$6,517.99)

16064 20507		STATE	CATASTROPHIC RADV ADJUSTMENT AMOUNT	CATASTROPHIC RADV ADJUSTMENT AMOUNT	GROUP RADV ADJUSTMENT AMOUNT
	Anthem Health Plans of VA, Inc.	VA	-	-	(\$578,090.62)
20307	Optima Health Plan	VA	(\$1,974,504.46)	(\$3,956.46)	(\$1,274,423.79)
24251	Optimum Choice, Inc.	VA	(\$516,718.42)	-	(\$15,540.66)
25922	Oscar Insurance Company	VA	(\$11,537.32)	(\$2.35)	-
25928	Bright Health Insurance Company	VA	(\$35,420.11)	(\$91.29)	-
25978	UnitedHealthcare Insurance Company	VA	-	-	(\$314,975.34)
37204	Piedmont Community Healthcare HMO, Inc	VA	(\$174,590.76)	-	(\$9,734.52)
38234	Aetna Life Insurance Company	VA	(\$21,193.48)	-	(\$667.33)
38599	United Healthcare of the MidAtlantic, Inc	VA	-	-	(\$40,765.99)
40308	GHMSI, Inc.	VA	(\$137,365.30)	-	(\$104,537.47)
41921	Cigna Health and Life Insurance Company	VA	\$144,226.10	-	-
86443	Innovation Health Plan, Inc.	VA	(\$17,427.95)	-	(\$1,931.91)
88380	HealthKeepers, Inc.	VA	(\$4,978,487.39)	(\$20,079.58)	(\$568,475.26)
89242	Optima Health Insurance Company	VA	-	-	(\$10,388.80)
89498	UnitedHealthcare Plan of the River Valley, Inc.	VA	-	-	(\$14,756.36)
93187	Aetna Health Inc. (a PA corp.)	VA	-	-	(\$339.49)
95185	Kaiser Foundation Health Plan of the Mid- Atlantic States, Inc.	VA	\$8,019,105.15	\$28,543.89	\$3,244,791.04
13627	Blue Cross and Blue Shield of Vermont	VT	\$0.00	\$0.00	\$0.00
77566	MVP Health Plan, Inc.	VT	\$0.00	\$0.00	\$0.00
14057	PacificSource Health Plans	WA	\$0.00	\$0.00	\$129.41
18699	UnitedHealthcare Insurance Company	WA	-	-	\$2,540.10
23371	Kaiser Foundation Health Plan of the Northwest	WA	\$0.00	-	\$1,556.54
25768	Kaiser Foundation Health Plan of Washington Options, Inc.	WA	-	-	\$3,995.30
34673	Aetna Life Insurance Company	WA	-	-	(\$42,665.39)
38229	Health Alliance Northwest Health Plan	WA	\$0.00	-	\$73.59
38498	LifeWise Health Plan of Washington	WA	\$0.00	-	-
43369	Community Health Network of Washington	WA	\$0.00	-	-
43861	UnitedHealthcare of Washington, Inc.	WA	-	-	\$4.95
45834	Providence Health Plan	WA	\$0.00	-	-
49831	Premera Blue Cross	WA	\$0.00	-	\$11,174.82
53732	BridgeSpan Health Company	WA	\$0.00	-	-
61836	Coordinated Care Corporation	WA	\$0.00	-	-
62650	UnitedHealthcare of Oregon, Inc.	WA	\$0.00	-	-
69364	Asuris Northwest Health	WA	\$0.00	-	\$1,050.21
71281	Regence BlueCross BlueShield of Oregon	WA	\$0.00	-	\$1,034.80
80473	Kaiser Foundation Health Plan of Washington	WA	\$0.00	\$0.00	\$3,270.31
84481	Molina Healthcare of Washington, Inc.	WA	\$0.00	-	-
87718	Regence BlueShield	WA	\$0.00	-	\$17,835.27
14630	Chorus Community Health Plans	WI	(\$53,416.98)	(\$20.22)	-
16245	Group Health Cooperative of Eau Claire	WI	-	-	(\$822.65)
20173	HealthPartners Insurance Company	WI	(\$23,340.25)	(\$27.56)	(\$11,103.49)
37833	Quartz Health Benefit Plans Corporation	WI	\$215,861.02	\$303.94	\$157,810.61
38166	Security Health Plan of Wisconsin, Inc.	WI	(\$85,165.18)	(\$30.67)	(\$6,750.68)
38345	Dean Health Plan	WI	(\$89,124.06)	(\$32.92)	(\$19,265.26)
39924	All Savers Insurance Company	WI	-	-	(\$3.02)
47342	Health Tradition Health Plan	WI	-	-	(\$2,544.82)
52697 55103	Molina Healthcare of Wisconcin, Inc. Humana Wisconsin Health Organization	WI WI	(\$40,883.23)	-	- (\$1,781.37)
57637	Insurance Corporation Medica Insurance Company	WI	-	-	(\$1,781.37) (\$3,424.50)

HIOS ID	HIOS INSURANCE COMPANY NAME	STATE	INDIVIDUAL, NON- CATASTROPHIC RADV ADJUSTMENT AMOUNT	INDIVIDUAL, CATASTROPHIC RADV ADJUSTMENT AMOUNT	SMALL GROUP RADV ADJUSTMENT AMOUNT
57845	Medica Community Health Plan	WI	(\$57,386.89)	(\$70.45)	-
58326	MercyCare HMO, Inc.	WI	(\$19,626.62)	-	(\$3,582.19)
59158	UnitedHealthcare Insurance Company	WI	-	-	(\$25,308.32)
64772	Medical Associates Clinic Health Plan of Wisconsin	WI	-	-	\$31,651.66
79475	Compcare Health Services Insurance Corporation (HMO/POS-in network)	WI	(\$19,998.63)	-	(\$48,646.77)
80180	UNITEDHEALTHCARE OF WISCONSIN INC.	WI	-	-	(\$36,106.37)
81413	Network Health	WI	\$442,916.02	-	-
81974	Wisconsin Physicians Service Insurance Corporation	WI	(\$1,737.36)	(\$2.04)	(\$4,477.25)
84670	WPS Health Plan, Inc.	WI	(\$11,036.97)	(\$1.96)	(\$2,246.19)
86584	Aspirus Health Plan, Inc.	WI	(\$46,888.46)	(\$3.85)	(\$2,473.04)
87416	Common Ground Healthcare Cooperative	WI	(\$188,838.11)	(\$113.55)	(\$2,027.93)
90028	Blue Cross Blue Shield of Wisconsin (PPO and out of network POS)	WI	-	-	(\$3,183.70)
91604	Humana Insurance Company	WI	-	-	(\$10,090.85)
94529	Group Health Cooperative of South Central Wisconsin	WI	(\$21,334.30)	(\$0.73)	(\$5,623.90)
31274	Highmark West Virginia, Inc.	WV	\$186,847.76	\$0.00	(\$74,255.90)
50328	CareSource West Virginia Co.	WV	(\$223,231.96)	-	-
59772	THP Insurance Company	WV	-	-	(\$12,124.92)
72982	The Health Plan of West Virginia, Inc.	WV	\$36,384.25	-	\$158,649.85
77060	UnitedHealthcare Insurance Company	WV	-	-	(\$70,503.09)
95628	Optimum Choice Inc	WV	-	-	(\$1,765.94)
11269	Blue Cross Blue Shield of Wyoming	WY	(\$3,133,216.67)	-	(\$1,049,995.14)
38576	Mountain Health Cooperative	WY	\$3,133,216.78	-	\$341,715.65
49714	UnitedHealthcare Insurance Company	WY	-	-	\$708,279.45

### IV. Issuer-Specific 2022 HHS-RADV Adjustments to 2022 Risk Adjustment State Transfers for Merged Market States

For the 2022 benefit year, Massachusetts was the only state with a merged market for purposes of the HHS-operated risk adjustment program.<sup>23</sup>

We signify "-" in a state market risk pool for which an issuer does not have enrollment, and thus, does not have a risk adjustment state transfer. We signify "\$0.00" for issuers where there is no HHS-RADV adjustment being made because there are no outlier issuers in the state market risk pool.<sup>24</sup>

# Table 3: Issuer-Specific 2022 HHS-RADV Adjustments to 2022 Risk Adjustment State Transfers for Merged Market States (Appendix B)<sup>25</sup>

HIOS ID	HIOS INSURANCE COMPANY NAME	STATE	MERGED MARKET, CATASTROPHIC RISK POOL RADV ADJUSTMENT AMOUNT	MERGED MARKET, INDIVIDUAL NON- CATASTROPHIC PLANS AND SMALL GROUP MARKET RADV ADJUSTMENT AMOUNT
29125	Tufts Associated Health Maintenance Organization, Inc.	MA	-	\$1,073,716.72
31779	UnitedHealthcare Insurance Company	MA	-	\$353,927.28
34484	Health New England	MA	\$179.14	\$458,033.98
36046	Harvard Pilgrim Health Care	MA	-	(\$6,365,828.04)
38712	Tufts Insurance Company	MA	-	\$68,861.05
41304	Mass General Brigham Health Plan, Inc.	MA	-	\$1,023,084.11
42690	Blue Cross and Blue Shield of Massachusetts HMO Blue, Inc	MA	(\$1,095.50)	\$590,357.30
52710	Fallon Health and Life Assurance Company	MA	-	\$36.18
59763	Tufts Health Public Plans	MA	\$916.36	\$1,878,105.13
82569	BMCHP	MA	-	\$796,608.33
88806	Fallon Community Health Plan	MA	-	\$112,027.09
88950	ConnectiCare of Massachusetts, Inc.	MA	-	\$2,402.05
95878	HPHC Insurance Company, Inc.	MA	-	\$8,669.18

<sup>&</sup>lt;sup>23</sup> Massachusetts and Vermont were both treated as having have a merged market for purposes of the HHS-operated risk adjustment program for the 2017 through 2021 benefit years. Consistent with Vermont's decision to unmerge its markets, Massachusetts is the only state treated as having a merged market for purposes of the HHS-operated risk adjustment program in the 2022 benefit year. See <a href="https://regtap.cms.gov/reg\_librarye.php?i=2443">https://regtap.cms.gov/reg\_librarye.php?i=2443</a> and <a href="https://regtap.cms.gov/reg\_librarye.php?i=2443">https://regtap.cms.gov/reg\_librarye.php?i=2443</a> and <a href="https://regtap.cms.gov/reg\_librarye.php?i=2443">https://regtap.cms.gov/reg\_librarye.php?i=2443</a> and <a href="https://regtap.cms.gov/reg\_librarye.php?i=2443">https://regtap.cms.gov/reg\_librarye.php?i=2443</a> and <a href="https://regtap.cms.gov/reg\_librarye.php?i=3807">https://regtap.cms.gov/reg\_librarye.php?i=2443</a> and

<sup>&</sup>lt;sup>24</sup> Single issuer state market risk pools with an outlier issuer are not impacted by HHS-RADV and issuers in these state market risk pools will also have a "0.00" transfer amount. *See supra* note 7.
<sup>25</sup>See supra note 23.

#### V. Default Data Validation Charge

Pursuant to 45 C.F.R. § 153.630(b)(10), HHS will assess a default data validation charge if an issuer of a risk adjustment covered plan fails to engage an initial validation auditor or submit the results of an initial validation audit to HHS.<sup>26</sup>

For the 2022 benefit year HHS-RADV, no issuers were assessed a default data validation charge. As such, this report does not provide any issuer-specific tables related to 2022 benefit year default data validation charges or allocations.

<sup>&</sup>lt;sup>26</sup> The default data validation charge is calculated in the same manner as the risk adjustment default charge under 45 CFR § 153.740(b) except that the default data validation charge is based on enrollment for the benefit year being audited. *See* the 2020 Payment Notice, 84 FR at 17495 – 17497.

### VI. HHS-Operated Risk Adjustment Program State-Specific Data (Appendix C)

In *Appendix C*, we set forth the risk adjustment state averages after the application of the 2022 benefit year HHS-RADV error rates with billable member months for the 2022 benefit year. *Appendix C* includes the following data elements after the application of the 2022 benefit year HHS-RADV error rates: state average monthly premiums by state market risk pool (catastrophic, individual non-catastrophic, small group, and merged), the state average plan liability risk score by state market risk pool, state average allowable rating factor by state market risk pool, state average actuarial value by state market risk pool, state average induced demand factor by state market risk pool, and billable member months for each respective benefit year.<sup>27,28</sup> We also provide a description below of the calculations for state average premium, state average plan liability risk score, state average allowable rating factor, state average actuarial value, state average allowable rating factor, state average actuarial value, state average induced demand factor, and billable member months.

DATA ELEMENT	DESCRIPTION
State Average Monthly Premium	The state average premium for state market risk pool is the weighted average monthly premium for the state market risk pool, weighted by plan share of statewide enrollment in the state market risk pool. Beginning in the 2018 benefit year, a 14 percent administrative cost adjustment is applied to the state average monthly premium. This value is used in the state payment transfer formula calculations for risk adjustment payments and charges.
State Average Monthly Premium Before Adjustment	The state average premium for state market risk pool is the weighted average monthly premium for the state market risk pool, weighted by plan share of statewide enrollment in the state market risk pool before the 14 percent administrative cost adjustment is applied. This value is for informational purposes only and not used in the calculation of risk adjustment payments and charges.
State Average Plan Liability Risk Score (PLRS)	The state average PLRS is calculated as the summed products of PLRS and billable member months for all plans within the state market risk pool divided by total billable months for all plans within the state market risk pool.
State Average Plan Liability Risk Score (PLRS) After RADV	The state average PLRS after HHS-RADV is calculated as the summed products of PLRS with HHS-RADV error rates applied and billable member months for all plans within the state market risk pool divided by total billable months for all plans within the state market risk pool.
State Average Allowable Rating Factor (ARF)	The state average ARF is calculated as the summed products of ARF and billable member months for the plans within the state market risk pool divided by total billable member months for all plans in the state market risk pool.

<sup>&</sup>lt;sup>27</sup> If applicable for the benefit year, some data elements in *Appendix C* have updated information that differs from the state average amounts originally published in conjunction with the Summary Report on Permanent Risk Adjustment Transfers to reflect changes made as a result of material late-filed actionable discrepancies. *See supra* notes 2 and 3.

<sup>&</sup>lt;sup>28</sup> State averages and state transfers are generally subject to change based on material late-filed actionable discrepancies, as well as successful appeals.

DATA ELEMENT	DESCRIPTION	
State Average Actuarial Value (AV)	The state average AV is calculated as the summed products of AV and billable member months for the plans within the state market risk pool divided by the total billable member months within the state market risk pool. AV corresponds with metal and catastrophic tiers as follows: * Catastrophic: 0.57 * Bronze: 0.60 * Silver: 0.70 * Gold: 0.80 *Platinum: 0.90	
State Average Induced Demand Factor (IDF)	The state average IDF is calculated as the summed products of IDF and billable member months for the plans within the state market risk pool divided by the total billable member months within the state market risk pool. IDF corresponds with metal and catastrophic tiers as follows: *Catastrophic: 1.00 *Bronze: 1.00 *Silver: 1.03 *Gold: 1.08 *Platinum: 1.15	
Billable Member Months	Billable member months are the member months of an individual or family policy that are included when setting the policy's premium rate.	