DEPARTMENT OF HEALTH & HUMAN SERVICES Centers for Medicare & Medicaid Services 7500 Security Boulevard, Mail Stop C1-26-16 Baltimore, Maryland 21244-1850



Center of Medicare

January 18, 2018

VIA EMAIL: david.fadness@sunpharma.com; melissa.gannon@sunpharma.com;

DUSA Pharmaceuticals, Inc. 25 Upton Drive Wilmington, MA 01887

RE: Notice of Determination to Impose a Civil Money Penalty for Pharmaceutical Manufacturer Contract Number P1199

Dear DUSA Pharmaceuticals, Inc.:

Pursuant to 42 CFR §423.2340 the Centers for Medicare & Medicaid Services (CMS) is providing notice to DUSA Pharmaceuticals, Inc. of a civil money penalty (CMP) assessment in the amount of \$356.67.

Basis for Civil Money Penalty

CMS is imposing a CMP of \$356.67 on DUSA Pharmaceuticals, Inc., P1199, based on a report provided by the Third Party Administrator (TPA) for the Coverage Gap Discount Program. The information which the TPA provided indicates that your organization failed to pay specified Part D sponsors for applicable discounts within 38 calendar days from receipt of the second quarter 2017 invoice. This is a violation of 42 CFR §423.2315(b)(3) and Section II(b) of the Medicare Coverage Gap Discount Program Agreement (Discount Agreement).

Specifically, the following Part D sponsors did not receive payments within the requisite 38-day time period:

• 5 Part D Sponsors: \$1,426.66

0	H0524	Kaiser Foundation Health Plan Inc	\$172.50
0	H5415	HUMANA INSURANCE COMPANY	\$164.92
0	S5601	CVS Health	\$136.18
0	S5660	Medco Containment Life Insurance Company	\$458.30
0	S5884	Humana Insurance Company	\$494.76

The CMP that your company owes is equal to:

• The 25% late payment penalty; \$356.67

The determination by CMS to impose a CMP will become final and due no later than March 19, 2018 if you do not request a hearing to appeal in the manner and timeframe described below under Right to

DUSA Pharmaceuticals, Inc. David Fadness January 18, 2018 Page 2 of 12

Request a Hearing. Please see the required payment method below under Method to Submit CMP Payments.

Please note that any further failures by DUSA Pharmaceuticals, Inc. to comply with these or any other CMS requirements may subject your organization to termination as described in 42 CFR §423.2345 and section VIII of the Discount Agreement.

Method to Submit CMP Payments

All CMP payments must be made using Pay.gov (Instructions on Attachment 1). Pay.gov provides a free service to entities that make online payments to a Federal government agency. The Pay.gov Collection Service collects and processes the Internet-authorized deductions from a checking or savings account via Automated Clearing House (ACH) debit entries processed at the Federal Reserve Bank of Cleveland (FRB-C). Your Pay.gov payment transaction will not require a Username and Password.

Companies sometimes have blocks on their bank accounts that will only allow designating transactions to be processed. It may be necessary to provide your banking institute with the following two pieces of information to unblock the bank account:

- Originating Depository Financial Institution (ODFI): FRB-C is the payment processor for ACH payments made through Pay.gov and will appear as the ACH ODFI. FRB-C processes Pay.gov ACH transactions under the American Bankers Association (ABA) routing numbers 041036046 and 042736141.
- **Company ID**: Every ACH batch contains a company ID number in accordance with the National Automated Clearing House Association (NACHA) requirements. CMS' company ID number for Pay.gov payments is 7505008012.

For Pay.gov technical issues contact Pay.gov Customer Service at (800) 624-1373 *or* (216) 579-2112, Monday–Friday from 6:00 A.M. to 7:00 P.M. Eastern Time.

You will find it helpful to have the following information available when you complete your payment:

- P# (P####)
- CMP payment demand letter from CMS
- Bank account and routing numbers
- Point of contact regarding the payment
- Business mailing address

Right to Request a Hearing

Your organization may request a hearing before an administrative law judge of the Department of Health and Human Services, Departmental Appeals Board (DAB) to appeal CMS' determination to impose a civil money penalty in accordance with Section IV(b) of the Discount Agreement. Procedures governing this process are set out in 42 C.F.R. § 423.2340.

You must:

DUSA Pharmaceuticals, Inc. David Fadness January 18, 2018 Page 3 of 12

- file your hearing request electronically by using the Departmental Appeals Board's Electronic Filing System (DAB E-File) at https://dab.efile.hhs.gov no later than sixty (60) days after receiving this letter (Instructions on Attachment 2); and
- mail a copy of your hearing request to CMS:

Craig Miner Deputy Director, Division of Part D Policy Centers for Medicare & Medicaid Services 7500 Security Boulevard MAIL STOP: C1-26-16 Baltimore, MD 21244

Acknowledgement of this letter is required, please reply to <u>CGDPandManufacturers@cms.hhs.gov</u>. If you have any questions about this notice, please contact Sonia Eaddy at <u>Sonia.eaddy@cms.hhs.gov</u>.

Sincerely,

/s/

Amy K. Larrick Chavez-Valdez Director, Medicare Drug Benefit and C & D Data Group

cc: Mr. Craig Miner, CMS/CM/MDBG Ms. Amanda Johnson, CMS/CM/MPPG Ms. Whitney Hubbard, CMS/OL Mr. Ray Thorn, CMS/OC Ms. Jill Abrams, DHHS/OGC Ms. Jennifer Garver, DHHS/OGC DUSA Pharmaceuticals, Inc. David Fadness January 18, 2018 Page 4 of 12

Attachment 1

<u>Step 1</u>

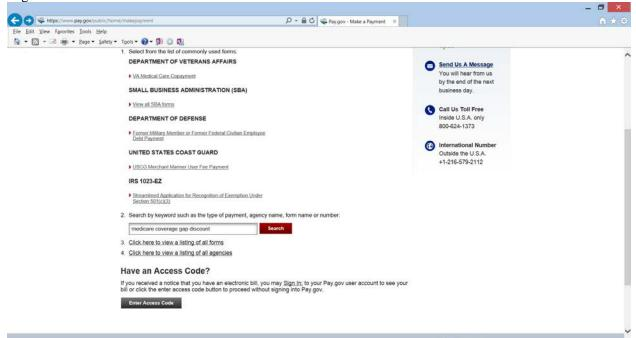
Access Pay.gov at <u>https://www.pay.gov</u>

Image: Control of the secure electronic payments to Federal Government Agencies. Mary common forms of payments to Federal Government Agencies, and direct dedit.	- 🗖 🗙
Make a payment Find an agency ONLine Help Welcome to Pay.gov Pay gov is the convenient and fast way to make secure electronic promotions of more secure electron	n * 0
Welcome to Pay.gov Pay.gov is the convenient and fast way to make secure electronic payments to Federal Government Agencies. Many common forms of	^
Pay gov is the convenient and fast way to make secure electronic payments to Federal Government Agencies. Many common forms of	
Click on a link below or use the search box above to get started. MAKE A PAYMENT	
I NEED TO PAY COMMON PAYMENTS	
Select one of the options below to see a list of forms and agencies that fall into that category. the most common of which are listed below.	
LOAN PAYMENT DEPARTMENT OF VETERANS AFFAIRS MEDICAL EXPENSE V/A Modical Care Coopyment	
FIRE_VIOLATION_OR_PENALTY SMALL BUSINESS ADMINISTRATION (SBA) FOIA REQUEST DEBT	v

Step 2

- In the **Search by keyword...** box (under number 2), Type: *Medicare Coverage Gap Discount (not case sensitive)*
- then click on Search

DUSA Pharmaceuticals, Inc. David Fadness January 18, 2018 Page 5 of 12

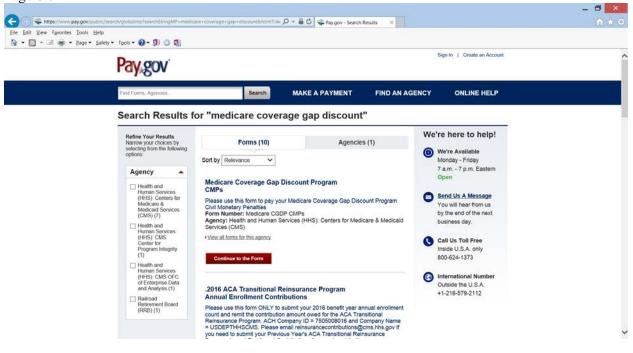


Step 3

Medicare Coverage Gap Discount Program CMPs

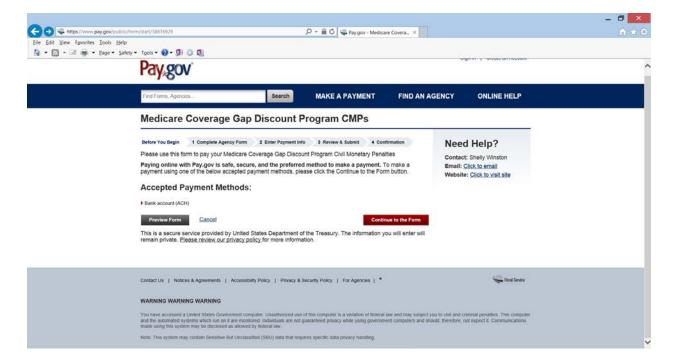
• Click on Continue to the Form.

DUSA Pharmaceuticals, Inc. David Fadness January 18, 2018 Page 6 of 12



Step 4

- You may Review Form, cancel, or Continue to Form.
- Click on Continue to the Form. Have available your payment demand letter from CMS.



DUSA Pharmaceuticals, Inc. David Fadness January 18, 2018 Page 7 of 12

<u>Step 5</u>

- Complete the required fields
 - ^o Manufacturer P Number: (P####) must be a P followed by 4-digits
 - ^o Manufacturer Name: manufacturer's complete name
 - [°] **Point of Contact:** person authorized to make the payment
 - **Point of Contact Phone:** (***_***) telephone number must include dashes
 - ° Point of Contact Email: email address
 - ^o Mailing address: Street, city, state, and zip code
 - **Date of Demand Letter:** (MM/DD/YEAR) typed date on the demand letter received from CMS
 - ^o **Quarter**: (Q1, Q2, Q3, Q4) use the drop arrow to select the calendar year quarter in which the invoice payment was late or unpaid
 - Year: use the drop down arrow to select the calendar year in which the invoice payment was late or unpaid
 - ° Payment Amount: the total amount indicated on the demand letter from CMS

File Edit View Favorites Tools Help Ag ≠ ③ → ③ → Age + Safety + Tools + ④ + ⑤ ③ ⑤			_ 🗗 🗙
File Edit View Favorites Tools Hell	C () 🗣 https://www.pay.gov/public/form/entry/103/	🔎 ≠ 🚔 🖒 🐙 Pay.gov - Medicare Covera ×	合 ★ 章
Civil Money Penalty Payment "Required Fields "Manufacturer P Number: "Manufacturer Name: "Address: "Address: "Address: "City: "City: "State: "Zip Code: "Point of Contact Name: "Point of Contact Email: "Date of Demand Letter: "Quarter: "Year:	File Edit View Favorites Tools Help		
"Required Fields "Manufacturer P Number: "Manufacturer Name: "Address: "Address: "Ciby: "Ciby: "State: "Dint of Contact Name: "Point of Contact Phone: "Point of Contact Phone: "Point of Contact Email: "Date of Demand Letter: Invoice Quarter for which Penalties are due: "Quarter: "Payment Amount:	🟠 👻 🔂 👻 🖃 🚋 👻 Page 👻 Safety 👻 Tools 👻 😰 💐 🧔 🏨		
*Manufacturer P Number: *Manufacturer Name: *Address: * Address: * City: * City: * City: * Ci		Civil Money Penalty Payment	,
*Manufacturer Name: * Address: * City: * City: * State: * Zip Code: * Zip Code: * Point of Contact Name: * Point of Contact Phone: * Point of Contact Email: * Date of Demand Letter: Invoice Quarter for which Penalties are due: * Quarter: * Year:	"Required Fields		
*Manufacturer Name: * Address: * City: * City: * State: * Zip Code: * Zip Code: * Point of Contact Name: * Point of Contact Phone: * Point of Contact Email: * Date of Demand Letter: Invoice Quarter for which Penalties are due: * Quarter: * Year:			
*Adress: 	*Manufacturer P Number:		
City: * State: * State: * Zip Code: * Zip Code: * Doint of Contact Name: *Point of Contact Phone: *Point of Contact Email: * Point of Contact Email: * Date of Demand Letter: Invoice Quarter for which Penalties are due: * Quarter: * Year:	*Manufacturer Name:		
* State: *Zip Code: *Zip Code: *Point of Contact Name: Point of Contact Phone: Point of Contact Email: *Date of Demand Letter: Totate of Demand Letter: *Quarter: *Quart	* Address:		
* State: *Zip Code: *Zip Code: *Point of Contact Name: Point of Contact Phone: Point of Contact Email: *Date of Demand Letter: Totate of Demand Letter: *Quarter: *Quart			
* State: *Zip Code: *Zip Code: *Point of Contact Name: Point of Contact Phone: Point of Contact Email: *Date of Demand Letter: Totate of Demand Letter: *Quarter: *Quart			
* Zip Code: *Point of Contact Name: *Point of Contact Phone: *Point of Contact Email: *Point of Contact Email: *Date of Demand Letter: Totate of Demand Letter: *Quarter for which Penalties are due: *Quarter: *Year: *Payment Amount: \$	- City:		
* Zip Code: *Point of Contact Name: *Point of Contact Phone: *Point of Contact Email: *Point of Contact Email: *Date of Demand Letter: Totate of Demand Letter: *Outer of Demand Letter: *Quarter for which Penalties are due: *Quarter: *Year: *Payment Amount: \$	* State:	v	
"Point of Contact Name: "Point of Contact Phone: "Point of Contact Email: "Date of Demand Letter: "Date of Demand Letter: Invoice Quarter for which Penalties are due: "Quarter: "Year:	* Zip Code:		
"Point of Contact Phone: "Point of Contact Email:			
"Point of Contact Email: "Date of Demand Letter: "Dute of Demand Letter: Invoice Quarter for which Penalties are due: "Quarter: "Quarter: "Year: "Payment Amount:	*Point of Contact Name:		
"Point of Contact Email: "Date of Demand Letter: "Dute of Demand Letter: Invoice Quarter for which Penalties are due: "Quarter: "Quarter: "Year: "Payment Amount:			
*Date of Demand Letter:	"Point of Contact Phone:		
Invoice Quarter for which Penalties are due: *Quarter: *Year: *Payment Amount: \$	*Point of Contact Email:		
Invoice Quarter for which Penalties are due: "Quarter: V "Year: V "Payment Amount: \$			
*Quarter: *Year: * *Payment Amount: \$	"Date of Demand Letter:		
*Quarter: *Year: * *Payment Amount: \$		Description and data	
Payment Amount:	Invoice Quarter for which		
	"Quarter:	Year:	
(Note: This must be the total amount due)	*Payment Amount: \$		
	(Note: This must be the total am	iount due)	
PDF Preview Continue		PDF Preview Continue	

~

- Review
- Click on Submit Data

DUSA Pharmaceuticals, Inc. David Fadness January 18, 2018 Page 8 of 12

NOTE: You will immediately receive a message if **any** of the required information is missing on the payment form. Click OK, complete the missing information, and click on Submit Data.



<u>Step 6</u>

Have your banking information available to enter the payment information. Enter bank information, review, and print your payment confirmation to complete your Pay.gov payment.

Medicare Coverage Gap Discount Program CMPs		
Before Yee Begin 1 Complete Agency Yees Dater Psymmet Info 3 Berview 4 Salent 4 Confirmation Peace provide the payment information below. Required fields are marked with an ". * Payment Amount: Posyment	Need Help? Contact: Shelly Winston Email: Click to email Website: Click to visit site	
* Payment Date (mm/idd/yyyy) D/00/2018 * Account Holder Name		
* Select Account Type Select Account Type V		
* Routing Number (Routing Number		
* Account Number Account Number		
* Confirm Account Number Confirm Account Number		
Manufacturer P Number		

Notice the payment amount you entered on the previous screen has populated. Click on Return to Form at the bottom of the screen to correct the payment amount.

Enter,

- Payment Amount
- **Payment Date:** automatically populates the next available date in which the financial institutes can initiate the payment transaction

DUSA Pharmaceuticals, Inc. David Fadness January 18, 2018 Page 9 of 12

- Account Holder Name: name as it appears on the actual banking account
- Select Account Type: (Personal Checking, Personal Savings, Business Checking, or Business Savings) use the drop down arrow to select account type
- **Routing Number**: bank routing number
- Account Number: bank account number
- **Confirm Account Number**: re-type your bank account number

Click on Review and Submit Payment when you are ready

DUSA Pharmaceuticals, Inc. David Fadness January 18, 2018 Page 10 of 12

• Review the payment summary,

Pay.gov - Online Payment - Windows Internet Explorer	_ 8 ×				
🚱 🕞 🕫 https://qa.pay.gov/paygov/payments/enterACHDebitPaymentInformation.html 📃 🔒 🗟 🐓 🗙 🗗 Live Search					
Elle Edit View Favorites Iools Help					
Favorites	»				
🧭 Pay.gov - Online Payment 🏠 👻 🖃 👘 💌 Bage 💌 S					
Step 2: Authorize Payment Payment Summary Edit this information	1 2 3				
Account Holder Name: manufacturer Inc Payment Amount: \$1,000,00 Account Type: Business Checking Routing Number: 041000124 Payment Date: 01/27/2012					
Account Number: "0424					
Check Number: 0002 Email Confirmation Receipt					
Entral commission receipt To have a confirmation sento you upon completion of this transaction, provide an email address and confirmation below.					
Email Address:					
Confirm Email Address:					
CC: Separate multiple email addresses with a comma					
Authorization and Disclosure					
Required fields are indicated with a red asterisk *					
l agree to the authorization and disclosure language. 🗹 *					
the U.S. Treasury Department's Financial Management Service. As used in this document, "we" or "us" refers to the Financial Management Service and its agents and contractors operating Pay.gov. "You" refers to the end-user reading this document and agreeing to it prior to engaging in a debit transaction.					
I. Consumers					
A. Authorization					
You acknowledge that you have read and understand the consumer disclosure language and authorize the Federal Reserve financial institution of Cleveland to debit the named financial institution account. This authorization is to remain in full force and effect until we have received notification of its termination in such time and in such manner as to afford Pay.gov a reasonable opportunity to act on it, or unless otherwise terminated for any reason by Pay.gov. B. Disclosure					
In case of errors or questions about a transaction, immediately contact the Federal agency using the Pay.goy service or contact Pay.g	rov directly.				
	🖓 🕶 🌂 100% 🔻 🏑				

- [°] Enter email address(es) to receive the payment confirmation
- ^o Please add to the CC box: <u>cgdp_manufacturers@cms.hhs.gov</u>
- ^o Read and/or print the Authorization and Disclosure. If you agree, Click, *I agree to the authorization and disclosure language*

Submit Payment- will submit your payment and move you to the final step of your payment

Cancel- will cancel all information entered during this session **Return To Your Form-** will take you back to the Civil Money Penalty form

• Print the payment confirmation.

DUSA Pharmaceuticals, Inc. David Fadness January 18, 2018 Page 11 of 12 Pay.gov - Online Payment - Windows Internet Explorer _ & × 💌 🔒 🗟 🐓 🗙 💐 Live Search P -<u>File Edit ⊻iew Favorites Tools H</u>elp • Favorites 🥖 Pay.gov - Online Payment 🐴 🕶 🔜 🖃 🚔 💌 <u>P</u>age 🕶 <u>S</u>afety 🕶 T<u>o</u>ols 🕶 🕗 Pay gov ovided by the US Departm t of the Home > Online Payment Login Online Payment 1 | 2 | 3 Step 3: Confirm Payment Password: Thank you. Print this window. Your transaction has been successfully completed. Login Trouble Logging In? It is recommended you print a copy for your records. Pay.gov Tracking Information Application Name: Medicare Coverage Gap Discount Program CMPs Pay.gov Tracking ID: 3FOHC800 Agency Tracking ID: 120008876801 Find Public Forms by Form Name by Agency Name by Agency Name Search Public Forms Go Transaction Date and Time: 01/26/2012 12:36 EST Payment Summary Public Resources Resources Accessibility Statement Account Holder Name: manufacturer Inc Payment Amount: \$1,000.00 Account Type: Business Checking Accessibility Statement Notices & Acreements Privacy & Security Policy Sitemas Help Contact Us Frequently Asked Questions Information Agency Information Outpoiette Payment Date: 01/27/2012 Routing Number: 041000124 Account Number: ******** **0424 Check Number: 0002 Return to your form search results Return to Home Overview Implementing Documentation Press / Articles img Markan (1997) 4 1 FI 🖓 🕶 🛝 100% 💌 Done 😔 Internet

International Labs, Inc. Leslye McNeil September 8, 2017 Page 12 of 12

Attachment 2

Department of Health and Human Services, Departmental Appeals Board (DAB)

Registering to Use DAB E-File

To file a new appeal using DAB E-File, you first need to register a new account by:

- clicking "Register" on the DAB E-File home page;
- entering the information requested on the "Register New Account" form; and
- clicking "Register Account" at the bottom of the form. If you have more than one representative, each representative must register separately to use DAB-File on your behalf.

Filing an Appeal through DAB E-File

The e-mail address and password provided during registration must be entered on the login screen at http://dab.efile.hhs.gov/user_sessions/new to access DAB E-File. A registered user's access to DAB E-File is restricted to the appeals for which he is a party or authorized representative. Once registered, you may file your appeal by:

- clicking the "File New Appeal" link on the "Manage Existing Appeals" screen, then clicking "Civil Remedies Division" on the "File New Appeal" screen; and
- entering and uploading the requested information and documents on the "File New Appeal Civil Remedies Division" form.

At a minimum, the Civil Remedies Division (CRD) requires a party to file a signed request for hearing and the underlying notice letter from CMS that sets forth the action taken and the party's appeal rights. All documents must be submitted in Portable Document Format ('PDF"). Any document, including a request for hearing, will be deemed to have been filed on a given day, if it is uploaded to DAB E-File on or before 11:59 p.m. ET of that day. A party that files a request for hearing via DAB E-File will be deemed to have consented to accept electronic service of appeal-related documents that CMS files, or CRD issues on behalf of the Administrative Law Judge, via DAB E-File. Correspondingly, CMS will also be deemed to have consented to electronic service. More detailed instructions on DAB E-File for CRD cases can be found by clicking the CRD E-File Procedures link on the File New Appeal Screen for CRD appeals.

The DAB no longer accepts requests for a hearing submitted by U.S. mail or commercial carrier, unless you do not have access to a computer or internet services. In those circumstances you may contact the Civil Remedies Division to request a waiver from e-filing and provide an explanation as to why you cannot file electronically or you may mail a written request for a waiver along with your written request for a hearing. A written request for a hearing must be filed no later than sixty (60) days after receiving this letter, by mailing to the following address:

Department of Health and Human Services Departmental Appeals Board, MS 6132 Director, Civil Remedies Division 330 Independence Avenue, S.W. Cohen Building – Room G-644 Washington, D.C. 20201 (202) 565-9462

The request for a hearing will contain a statement as to the specific issues or findings of fact and conclusions of law in the notice letter with which the petitioner or respondent disagrees, and the basis for his or her contention that the specific issues or findings and conclusions were incorrect. 42 C.F.R. § 423.1020(b).